

COVID 19

Actions and efforts to reduce the spread of COVID 19 among staff, community members and visitors

Updated 4 February 2021 Changes to take effect immediately

Containers SC14 and SC 271

Red Zones/Hot Spots:

Any staff members, Councillors or visitors who have been within a declared red zone or hot spot within 14 days of declaration, must undertake a COVID 19 test and self-isolate until a negative result is returned.

No access to any Office, Depots, Library or worksites are permitted until a negative result is returned.

Any staff members who choose to visit a hot spot or red zone after the date of declaration, **will not be eligible** for COVID 19 special leave.

Council Meetings:

- Council Meetings and Workshops to be held in Chambers of Jerilderie and Darlington Point, with physical distancing rules of 2 sq metres adhered to. Meetings open to public where physical distancing rules permit. 4 sq metre distancing applies.
- In person deputations only permitted as determined by Mayor and General Manager

Critical Services:

- Water Supply is a critical service
- Waste Water is a critical service
- Waste collection and disposal is a critical service

Operation of Critical Services:

- Licenced and accredited operators should avoid, where practicable, working together. The only times they should work together is when both need to perform tasks that cannot be performed by the assistance of a non-accredited person.
- Licenced and accredited operators can perform any other duties.
- The COVID-19 virus has been found in sewerage systems in Australia and overseas. Additional precautions are to be taken for anyone having to work in or near waste water (sewerage).

Essential Services:

- Bendigo Bank
- Development & Building Applications & Inspections
- Road Maintenance
- Maintenance of Public Areas
- Finance and Corporate Functions
- Maintenance of Plant and Fleet
- Weed Control
- Responding to Menacing or Nuisance Dogs
- Managing Funeral Grave Sites
- Meals on Wheels (Darlington Point and Coleambally)
- Emergency Management
- Stock Control
- Opening, closing and road access
- Public Health Inspections
- Responding to safety requests

Social distancing (indoor/outdoor):

- Keeping a distance of at least 1.5m
- 4 sqm space requirement to be adhered too, unless, under certain circumstances, Public Health Order allows 2 sq metres
- No shaking of hands
- No kissing/hugging
- No personal touch of any kind

Gatherings:

- No gatherings of more than 100 persons
 - If a function or meeting could potentially have more than 100 persons present, you are unable to attend.
 - 4 sqm indoor/outdoor space requirement to be adhered to (unless Public Health Order allows 2 sq metres), keeping a distance of at least 1.5m
 - Staff members are not permitted to attend functions or meetings within identified red zones or hot spots

Meetings:

- Restrictions on personal meetings
- Meetings with external stakeholders (eg RMS) within the Council office environment and travelling together in vehicles (eg for road inspections) is permitted. However, the area of their origin of travel needs to be identified so as not to be placing staff well-being at risk.
- Do not hold face to face meetings with persons from a declared red zone/hot spot by a jurisdiction (QLD, VIC, NSW, ACT, TAS, SA, NT)

Hygiene practices:

- Regular washing of hands
- Use of hand sanitizer
- Sneezing or coughing into clean tissue, dispose of immediately, then sanitize or clean your hands
- Hourly or before use wiping down surfaces and objects with disinfectant:
 - o Benches
 - Door knobs
 - Phones
 - o Computers
 - Debit and credit cards
 - o ATM
 - o EFTPOS
 - Printers
 - Filing cabinets
 - o Taps
 - Basins
 - Fridges
 - o Pens
 - Steering wheels
 - Gear shifts
 - Door handles
 - Dashes
 - Arm rests
 - Hand tools and equipment
 - Anything which can keep the virus active

(COVID 19 lingers for up to 4 hours on copper surfaces, 24 hours on cardboard, 48 hours on steel surfaces and 72 hours on plastic)

- Do not share food or drinks of any kind

Offices:

Any staff members or visitors who have been in a declared red zone or hot spot within 14 days of declaration, must undertake a COVID 19 test and self-isolate until a negative result is returned.

- Coleambally, Jerilderie and Darlington Point offices open to public:
 - 8.30am to 12.00pm and 1.00pm to 5.00pm weekdays (Coly closed 1.00pm – 2.00pm)
 - o During office midday closure entire office to be sanitised
 - o 3 members of public only at a time allowed entry to office
 - All staff are to return to the office, provided physical distancing is adhered to - 1 person per 2 sq metres indoor space requirement with a distance of at least 1.5m (unless staff provide medical advice which states otherwise).
- Office cleaner responsible for cleaning and sanitizing offices after 5.00pm and before 8.30am
- Staff who respond to customers responsible for cleaning and sanitising touch points
- Extra care and attention to PPE whilst sanitizing
- No eating or drinking at your desks
- No family or community members in the office area
- Development Applications across Murrumbidgee Council contact Kelly
- Service requests or complaints contact
 - Jerilderie Bryan Payne 0428 579095
 - Darlington Point & Coleambally Shane Curphey 0427 684166

Public Facilities in Operation (controlled by Council):

Staff members or visitors who have been in a declared red zone or hot spot within 14 days of declaration, must undertake a COVID 19 test and self-isolate until a negative result is returned.

- Library (has a COVID-19 Safe Plan)
- Swimming Pools
- Gymnasiums
- John McInnes Square
- Skate Parks
- Water fountains
- Halls /Venues
- Museums
- Facilities run by a third party will not have a Council direction, they must decide themselves based on advice provided by the State and Federal Government
- Playgrounds
- Outside exercise equipment
- Public BBQ's
- Signage on public seating and tables
- Public Toilets (all to have once daily cleaning schedule)
 - Darlington Point: Toilet block behind Murrumbidgee Shire Hall and near Punt Hotel both operational.
 - Coleambally: John McInnes Square and Lions Park Toilets both operational.

- Jerilderie: 63 Jerilderie Street (next to bakery) and Elliott Park both operational
- All other public toilets (eg Monash Park disabled toilet)

Council Leased Facilities: Repealed 31 December 2020

Working from home:

- All staff are to return to the office, provided physical distancing is adhered to - 1 person per 2 sq metres indoor space requirement with a distance of at least 1.5m (unless staff provide medical advice which states otherwise).

Front line Personnel:

- Each time of handling cash, hands must be disinfected with hand sanitiser
- Please request the use of credit or debit cards and do not handle others cards
- After each card transaction sanitize the EFTPOS machine
- Sanitise any pens or equipment used by members of the public after each use

Travelling to and from job sites:

- Legal limit of vehicle capacity to be adhered to
- Keep air circulating via windows whilst travelling

All Staff:

- During this time, staff may be asked to perform functions which are not normally your day to day functions. You are expected to perform, as we place our efforts into maintaining our services, especially our critical service.
- No employee will be asked to perform a task they are not capable of performing.
- Working closely with each other may be unavoidable, key is to not place others at risk. If you feel any of the symptoms, do not undertake these tasks. Better still stay at home, and seek medical advice.

Approaches by members of the public:

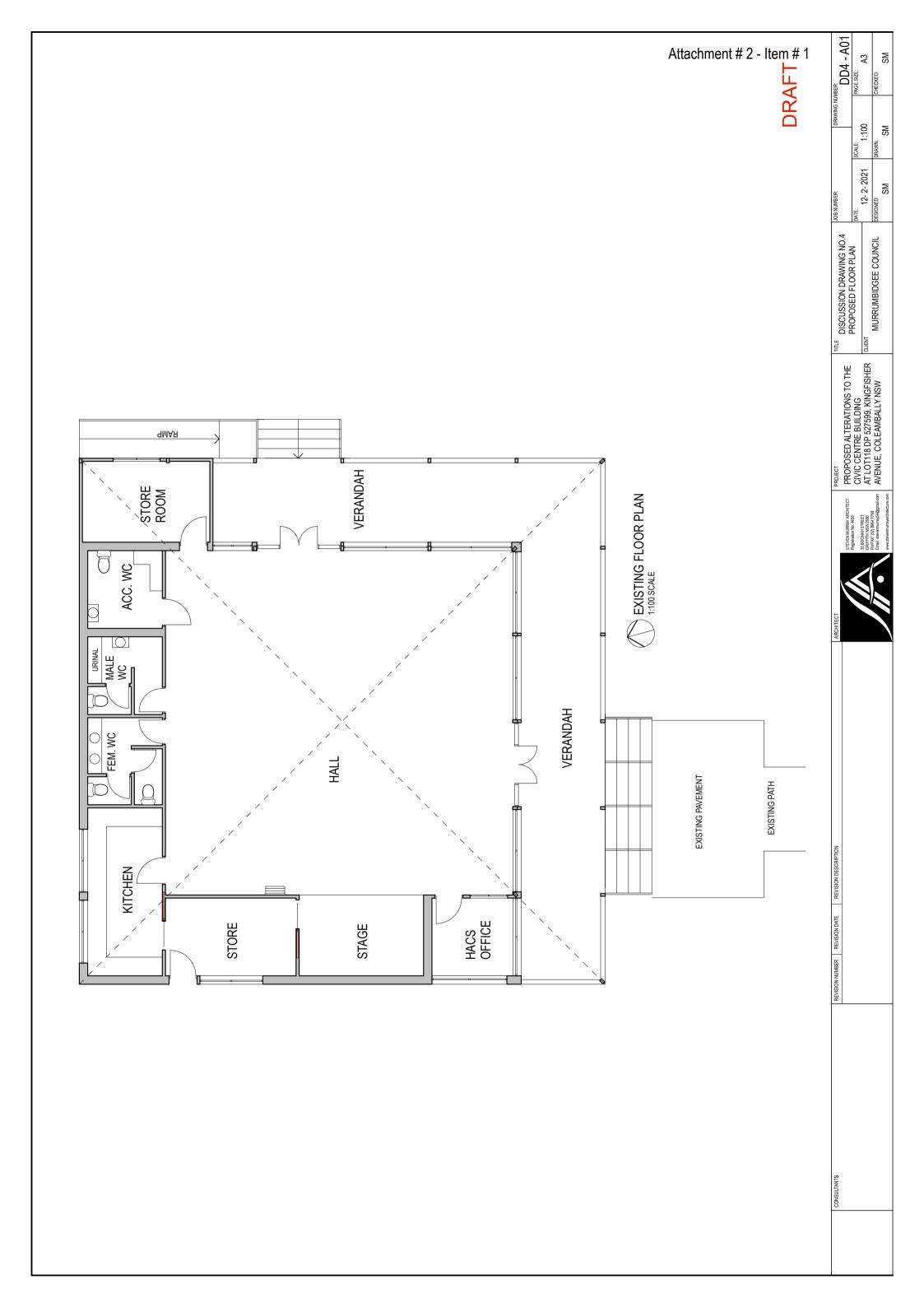
- If you are approached by members of the public please ensure you follow the social distancing rules
 - Be courteous and respectful
 - If they encroach on your social distancing space, ask them to stop
 - If they continue to approach, and the job site is safe to do so take security in a vehicle. If no vehicle leave the area and call the police
 - Coleambally Police Station (02) 6954 4104
 - Darlington Point Police Station (02) 6968 4144
 - Jerilderie Police Station (03) 5886 1244


Special Leave Provision:

 Any staff members who choose to visit a hot spot or red zone after the date of declaration, will not be eligible for COVID 19 special leave.

- With the above exclusion, leave resulting from suspicion or actual COVID 19 exposure will be borne by a special leave provision. No employee will be required to take Sick, Annual or Long Service Leave. Staff who are concerned they may have contracted COVID 19 should contact the Department of Health's National Coronavirus Helpline, 1800 020 080
- Medical certificates will not be required.
- Staff having exposure to a known COVID source, or on advice of the medical profession, will be via a special leave provision.
- If you display symptoms of COVID 19 self-isolate, speak to a medical professional. If determined not likely to be COVID 19, return to work if you are fit to do so.

The above is subject to change at any time, at the direction of the General Manager.







26 June 2020

Sharon McCalman Murrumbidgee Council 39 Brolga Place COLEAMBALLY NSW 2707

Dear Sharon

Community Hall

Thankyou for your letter regarding the upgrade of facilities at the Coleambally Hall. CICL has previously hired the Community Hall to facilitate landholder/member meetings and to hold evening farewells for staff and various social club functions.

CICL has set up the hall in many different styles to suit the occasion and would like to pass the following on:

- Storage: It is often difficult to move chairs and tables in the storage room due to limited space and overcrowding. The storage room seems to have quite a few items that may no longer be required.
- Chairs: Quite a few chairs have a wobble due to their age and we have found the
 chairs have often fallen over when they are all packed up in the storage room as
 they do not pack well anymore. The chairs are very old and the good ones that are
 there do need cleaning.
- Tables: The newer tables are much easier to move around however some have got a bit uneven. We suggest that the Council consider purchasing extra moveable tables to replace the older heavy tables that are there that take up room in the storage space.
- Council Staff office: Council Staff often have to walk through the CICL
 meetings/functions to reach their office in the corner. Is access to this able to be
 changed so that it is a more private for Council staff and for the person hiring the
 hall? We would also suggest the Council office requires a wall instead of a window
 looking into the hall.
- Kitchen: the kitchen facility is adequate for the meetings/functions that we use this hall for. However we suggest a instant boiling water tap would be handy.
- Surrounds: The doors to the back and side entrance of the Hall are surrounded by sand, weeds and uneven surfaces. The sand is then dragged into the Hall when this access door is used. The parking behind the kitchen is very uneven and it would be helpful for all those hiring the hall to have a flat/tarred surface to park the cars to bring all the things in.
- Heating/Cooling/Acoustics: As you mentioned in the letter the heating and cooling upgrade would be extremely beneficial as well as the acoustic upgrade.
- Stage/verandahs: CICL have not required the stage for use or the verandah.

Yours sincerely

Bronwyn Vearing

Company Secretary.



Country Women's Association of NSW

ABN 82 318 909 926

Incorporated in 1931 by an Act of NSW Parliament

All Communication to be addressed to the Secretary of _Coleambally -Argoon Branch/Group Farm 154 Coleambally 2707 email fred gail@hotmail.com

Dear John,

Coleambally -Argoon would like to thank you on your letter regarding the Community Hall as users of this Hall on occasions we would like to reply

Firstly it is great that the air-conditioning will be targeted as it is so noisy, when you have the air conditioner on its hard to hear any thing else and should have been replaced years ago.

The stage has been use by our members on occasions and members would like to have it stay for that purpose .

The piano on the stage has had it use by date and we don't think no one uses it for years ,it becomes a problem and generally in the road when we want to use the stage, so maybe the Council may consider removing it all together.

Your point in technology is right we have used Coleambally Irrigation power point equipment at times and maybe it would be an advantage to have a smart screen with sound system where it might attract more users to the hall for business and conferences.

The toilets ,kitchen , and veranda are adequate closing in the veranda would not gain anything other then making it very hot in summer .

We use The Community Hall for our Conferences that we host from time to time and we believe that it is a asset for our community. We think that it is great the it will be having a face lift and wish the Shire all the best doing that refurbishments.

Your Faithfully

Gail Hibbert

Secretary of Coleambally-Argoon CWA

Suggestions for Coleambally Community Hall Improvements.

More storage space.

For example, there are 8 bespoke display boards which are used for art exhibitions and Taste Coly festival. These are currently stored in shed near Youth Hall and have to be transported to Community Hall. It would be ideal if they could be stored in better conditions of Community Hall as well as there being less likelihood of damage being done during transportation.

Possibly stage area could be repurposed for storage and/or increasing Kerri's office space. Storage space seems to be limited with chairs in the front room taking up the majority of the space and the new tables having to be left in the hall. Similarly the back room seems to be filled with various items when Kerri has something on.

- Extend the verandah out the front to provide a deck which could be used as a stage. Extending it sideways would provide more space too.
- Enclose verandah with heavy plastic café curtains which can be removed when not needed.
- Kitchen is good oven and microwave need to be kept clean.
- Toilets could be updated new tiles.
- Current doors let so much draught in even with heater going hall is freezing on cold days.
- Disabled parking (needs to be cemented and kept free of sand) with wide cement path to ramp which is important for both wheelchairs and elderly on walkers. Suggest 2x disabled car parks sand is extremely difficult to manoeuvre through.
- The light switches seem to be in a rather inconvenient place particularly when that room is filled with gear. Perhaps the stage could be combined with that room to provide more storage.
- Enclosing the verandah would certainly make it more user friendly however the cost would appear prohibitive as it would need to be something that could be opened as required.
 Shutters would be ideal however they come at a cost.
- Need an inbuilt PA system. Currently, RSL PA is often being used.

Demolish & start again with a much larger building – more room needed in toilets, kitchen and hall itself, also wider verandah.

From: Ivan Schliebs <ivanschliebs@bigpond.com>

Sent: Tuesday, 30 June 2020 3:38 PM

To: Mail <mail@murrumbidgee.nsw.gov.au>

Subject: Responding to letter about Community Hall.

To Murrumbidgee Council,

On behalf of the Uniting Church we would love to see developments made to the hall. Just a good revamp to make it a centre for meeting place for organizations and the verandher partly closed in. Make it a real hub. The garden area could have some great native plants that require no water. This could be made into a very beautiful area.

We are very concerned about the access road into the hall and church. This is used daily by Central school staff, hall parking, Church on a Saturday and Sunday, Mums picking up kids from Central School daily, meetings used by organisations in the church.

This access road is also used by tourists parking to go to the water tower. Surely we could have a road that is much more inviting to what is there now. We also have mums with prams and people in wheelchairs finding it difficult pushing through sand.

Please give this area some consideration. Its no good having a very useable hall with a lousy access road into it.

We wish you well in your revamp.

Liz Schliebs Secretary Uniting Church, Coleambally. 0427544171



Local volunteers supporting local families affected by cancer.

PO Box 16

Coleambally

NSW

2707

30 th June 2020
Murrumbidgee Council
Re improvements to the Coleambally Community Hall.
One suggestion is for a billboard or neon signage to advertise functions etc that will take place at the hall.
Kind Regards

Sue Hardy

Secretary Coleambally Can Assist

John Scarce

From: Sharon McCalman

Sent: Thursday, 2 July 2020 12:00 PM

To: Sharon McCalman

Subject: Upgrade to the Coleambally Community Hall

Just some notes about upgrades that are required at the Coleambally Community Hall

- 1. The Hot Water Services is extremely small. I believe it is only a 50litre tank. It serves the sink in the kitchen and frequently runs out when there is a function at the Hall.
- 2. There is no hot water plumbed to the handbasins in the Ladies, Gents or Disabled Toilets. There is not hot water plumbed to the shower in the disabled toilet. (This shower is located behind the cleaners storage cupboard in the disabled toilet. It was installed as part of a HACC requirement when weekly luncheons were catered at the Community Hall for Respite Day Care).
- 3. There is a large, heavy urn available for tea and coffee making at the Hall, this is cumbersome and dangerous. Perhaps Council could install a Zippy type water heater.
- 4. The fire access doors to the Hall are very worn where they clip into the floorboards and if not secured properly will blow open.
- 6. It's impossible to clean cobwebs from the centre of the Hall, the ceiling is too high, though I think this is being addressed by the proposed acoustics upgrade?
- 7. Please leave the verandahs along the front as they are, it's part of the charm of the Hall. Maybe sets of café blinds would be a more modern alternative for weather protection during functions than those huge heavy orange tarps. They would allow light in and maintain a view, be easier to remove and store.

Sharon McCalman

Coleambally Office Co-Ordinator



T 1300 MRMBGE (676243)

D 02 6954 4060

sharonm@murrumbidgee.nsw.gov.au

I am available in the office Monday to Thursday. If your matter is urgent please forward to mail@murrumbidgee.nsw.gov.au

Johann Pereira

OR

Disclosure of pecuniary interests and other matters

4 January 2021 [return date]

JOHANN PEREIRA [full name of designated person]

Ву

*as at

*in respect of the period from	ble.		
A. Real Property			
Street address of each parcel of reinterest at the return date/at any time		l had an	Nature of interest
JERILDERIE NSW			LEASED FROM MURRUMBIGEE COUNCIL
B. Sources of income			
 Sources of income I reasonably commencing on the first day after Sources of income I received from 	the return date and	ending on the fo	ollowing 30 June.
Description of occupation	Name and address description of office applicable)	e held (if	Name under which partnership conducted (if applicable)
OPERATIONS MANAGER	MURRUMBIDGEE COUNCIL 35 JERILDERIE STREET JERILDERIE NSW		N/A
2. Sources of income I reasonably the first day after the return date as Sources of income I received from	nd ending on the foll	lowing 30 June.	
Name and address of settlor		Name and addr	ess of trustee
NIL			

Johann Pereira

/						
3 Sources of other income I reasonably expect to receive in the period commencing on the first day after the return date and ending on the following 30 June. Sources of other income I received at any time since 30 June [Include description sufficient to identify the person from whom, or the circumstances in which, that income was received]						
NIL						
C. Gifts						
Description of each gift I received a	at any time since	Name and addr	ess of donor			
30 June		Training airra area.				
		,				
NIL						
D. Contributions to travel						
Name and address of each	Dates on which tra	vel was	Name of States, Territories			
person who made any financial or	undertaken		of the Commonwealth and			
other contribution to any travel			overseas countries in			
undertaken by me at any time			which travel was			
since 30 June			undertaken			
NIL						
E. Interests and positions in cor	porations					
Name and address of each	Nature of interest	Description of	Description of principal			
corporation in which I had an	(if any)		objects (if any) of			
interest or held a position at the	, ,,		corporation (except in case			
return date/at any time since 30			of listed company)			
June						
NIL						
F. Were you a property develope	er or a close asso	ciate of a prope	rty developer on the			
return date? (Y/N)		•				
NO						
G. Positions in trade unions and	professional or b	usiness assoc	iations			
Name of each trade union and each	ch professional or					
business association in which I held any position Description of position						
(whether remunerated or not) at th	e return date/at					
any time since 30 June						
NIL						

Johann Pereira

H. Debts
Name and address of each person to whom I was liable to pay any debt at the return date/at any time since 30 June
NIL
I. Dispositions of property
1. Particulars of each disposition of real property by me (including the street address of the affected property) at any time since 30 June as a result of which I retained, either wholly or in part, the use and benefit of the property or the right to re-acquire the property at a later time
NIL
2. Particulars of each disposition of property to a person by any other person under arrangements made by me (including the street address of the affected property), being dispositions made at any time since 30 June, as a result of which I obtained, either wholly or in part, the use and benefit of the property
NIL
J. Discretionary disclosures
NIL

Thomas Dimec

Disclosure of pecuniary interests and other matters

ByTHOMAS DIMEC		_	
*as at13 January 2021 [return da			
*in respect of the period from _			
[destinated persons (anature)			
13 January 2021 [date]			
* means delete whichever is inapplica	ble.		
A. Real Property			
Street address of each parcel of reinterest at the return date/at any time		had an	Nature of interest
interest at the return daterat any th	The Sirice 30 June		
Bowral NSW			Owner
Jerilderie NSW			Lessee
Jindabyne NSW	Owner		
B. Sources of income			
1. Sources of income I reasonably	expect to receive from	m an occupati	on in the period
commencing on the first day after			
Sources of income I received from			
Description of occupation	Name and address of employer or description of office held (if applicable)		Name under which partnership conducted (if applicable)
DIRECTOR OF INFRASTRUCTURE	MURRUMBIDGEE COUNCIL 35 JERILDERIE STREET JERILDERIE NSW		N/A
Sources of income I reasonably the first day after the return date as Sources of income I received from	nd ending on the follow	wing 30 June.	period commencing on
Name and address of settlor		ame and addre	ess of trustee
NIL			*

Thomas Dimec

3 Sources of other income I reasonably expect to receive in the period commencing on the first day after the return date and ending on the following 30 June. Sources of other income I received at any time since 30 June [Include description sufficient to identify the person from whom, or the circumstances in which, that income was received]					
NIL			•		
C. Gifts					
Description of each gift I received a 30 June	at any time since	Name and addr	ess of donor		
D. Contributions to travel					
Name and address of each person who made any financial or other contribution to any travel undertaken by me at any time since 30 June	vel was	Name of States, Territories of the Commonwealth and overseas countries in which travel was undertaken			
E Interests and positions in ser					
E. Interests and positions in cor Name and address of each		Description of	Description of principal		
corporation in which I had an interest or held a position at the return date/at any time since 30 June	PA.		Description of principal objects (if any) of corporation (except in case of listed company)		
NIL					
F. Were you a property develope return date? (Y/N)	er or a close assoc	ciate of a prope	rty developer on the		
NO					
G. Positions in trade unions and	professional or b	usiness assoc	iations		
Name of each trade union and each professional or business association in which I held any position (whether remunerated or not) at the return date/at any time since 30 June					
NIL		(4)			

Thomas Dimec

H. Debts
Name and address of each person to whom I was liable to pay any debt at the return date/at any time since 30 June
NIL
I. Dispositions of property
1. Particulars of each disposition of real property by me (including the street address of the affected property) at any time since 30 June as a result of which I retained, either wholly or in part, the use and benefit of the property or the right to re-acquire the property at a later time
2. Particulars of each disposition of property to a person by any other person under arrangements made by me (including the street address of the affected property), being dispositions made at any time since 30 June, as a result of which I obtained, either wholly or in part, the use and benefit of the property
J. Discretionary disclosures
NIL

(i) EARLY SETTLEMENT OF DARLINGTON POINT

Fist Nations People

Up to 60,000	The country was occupied by First Nations people.			
years	The local area was used by the Waddai people, part of the Wiradjuri Nation.			
1832	The Wiradjuri were excluded from their traditional hunting and fishing grounds. This suppression, along with drought and disease, led to increased conflict and the Wiradjuri people often suffered hunger and disease and were often shot on sight.			
1839	The start of the Wiradjuri Wars where the Wiradjuri people tried to resist the 'intruders'. They were led by warriors such as 'Boney', 'Big Peter' 'Davy' and 'Brian Boru'.			
1840	Wiradjuri men were slaughtered at "Hulong" Sandhill. In 1841 their resistance ceased after all but one of 65 men, women and children were massacred at 'Murdering Island' in Narrungdera Country at Narrandera.			
1881	Warangesda Aboriginal Mission was established by Reverend John Gribble with the aim of educating and helping the Aboriginal people. The Mission was built using Aboriginal labour. It was closed in 1912.			

Exploration and Settlement

1829	Charles Throsby was the first to encounter the Murrumbidgee River. It was then explored by Charles Sturt who was searching for an 'inland sea'. Around this time vast pastoral runs were being taken up by squatters across inland NSW.
1833	The Murrumbidgee River frontage was completely taken up, mostly by Irish settlers. As the only fordable area between Hay and Narrandera, present day Darlington Point was a popular crossing place for teamsters and travellers.
1837	Squatters were legally able to lease their runs. Cuba and Bringagee Stations were north of the Murrumbidgee River and Ugoble and Uratta were on the south. By 1848 John Peters, the licensee of Cuba and Ugoble, had leased 740,000 acres of pastoral runs.
1851	Thomas Townsend surveyed and reserved four and a half square miles of land excluded from pastoral lease on land leased by H O'Brien and John Peter. The locality was then known as 'Benarambung'. 'Benarambung Hut' was located to the west of the Townsend Reserve.
1864	George Rogers conditionally purchased 82 acres of land and built the 'Darlington Inn' on the north side of the river. It was located south of the main Hay to Narrandera (now Whitton Road). The Inn was constructed of

published record of the hamlet being called Liorgongai'.

weatherboard and shingle and had offices and stockyards. The first settlement surrounding the Inn, became known as 'Darlington'. The name was used interchangeably with 'Darlington Point' up until around 1878. There is also a

	1865	Settlement quickly expanded to Waddai, which was less prone to flooding
	1867	Part of the Ugoble run, south of the river was reserved for a future township and this area formed part of the Parish of Waddai The Farriers Arms (later Waddai Hotel) was built at 'Waddai Station- near the now Sturt Highway.and the Riverine (later Punt) Hotel was built at the Waddai a crossing long with several stores and other buildings.
	1872	There were three hotels or public houses. The Coach and Horses had replaced the Darlington Inn at 'Darlington'. They were known to supply 'firewater' in 'long sleeves'
	1879	The village of 'Waddi' was gazetted. The plans show a large village was anticipated.
	1881	The combined population of Darlington and Waddai was 120 people but burgeoned to 1,000 during shearing. The first school was opened on the site of the present day Lions Park.
	1882	Construction of the Court House and Police Station on the north side of the river. At this time there was momentum to relocate the government buildings to the south side of the river. The "Coach and Horses" was destroyed in a fire.
	1883	The timber trade was booming. At this time there were three sawmills, as well as three stores, a wool receiving store, some butcher shops, a blacksmiths, saddler, post office, dispensary, an aboriginal mission (Warangesda), a half provisional school, a still more provisional church, bachelors' quarters, cottages, swimming baths and a Chinese vegetable garden. There was also a piano tuner at Waddi and a debating society! A Court house and police barracks was constructed. A wool receiving store and a general store were constructed by the McCulloch Carrying Company.
	1884	The telegraph line linking the railway station to Darlington Point was completed.
	1888	The village of Waddi was virtually abandoned. In contrast, Darlington Point was thriving. On the left bank was the Punt Hotel, the puntman's dwelling, a saddler's shop, several private houses, a large but empty storehouse, some Chinamen's huts and a garden. On the opposite side, was the public school, the police barracks and courthouses, the post offices, telegraph and telephone offices and the general store run by Mr Bennett which also included a medical dispensary.
	1901	The area north of the river was gazetted the village of 'Darlington Point'.
-	Transport	
	1859	The first paddle steamer arrived in Darlington Point. The steamers had been operating on the Murrumbidgee River since 1855. Some cruising the area were The Wagga, The Resolute, The Agnes and The Alfred.
	1866	A punt was purchased by Jacob Abrahams. It carried many teamsters across the river on a weekly basis. It was reported to be 'second to none' and could carry 1,700 sheep on a single trip! Eventually three punts operated in the area.
	1880	A pontoon bridge, with 8 sections spanning the river was constructed.

The Darlington (later Willbriggie) Railway Station was completed and opened.

It was situated at the junction of four vast pastoral stations.

1882 Cobb and Co commenced a tri weekly mail coach to Hay. Eventually the

comfort and convenience of the "iron horses" led to the demise of the

steamer. The coaches suffered the same fate in the 1930s.

1883 A wharf was constructed on the north side of the river.

1884 The telegraph line was constructed.

1905 A steel bascule "lift" bridge was constructed to permanently connect the north

and south sides of the river. It allowed paddle steamers to pass.

1979 The bridge was replaced by the current concrete structure. You can see part of

the lift bridge relocated at the entrance of the Darlington Point Riverside

Caravan Park.

Bushrangers


1867

Robert Cottrell (aka Captain Blue Cap) and his gang raided stations, inns and public houses in the area. They stole mostly supplies, rather than valuables, such as horses, stirrups and saddles. The gang included Dick the Devil, Jack the Scotch, the White Chief and Harry Bruce. Some said the gang were "vicious" but others, reported they were "always courteous and pleasant to the victims of the station houses, never wreaking wanton damage". There were reports of Blue Cap forcing victims to play draughts and to play the piano. During one raid on the Darlington Inn when the wife and daughter of the licensee Thomas Linsell, were on the premises, it was reported that the gang seized money. This included a sum Miss Linsell had saved for her wedding trousseau. The older woman gamely chastised Blue Cap for this, and he made the 'gallant' gesture of returning the girl's money. While at the inn Blue Cap and company proceeded to 'shout' for all those present, but as the drink took effect things became nasty. An old man, a shepherd, was lynched almost to the point of death because the robbers suspected that he had helped himself to some of their ill-gotten loot. These exploits took place around August and September and were widely reported in both Sydney and country papers, as well as in Victoria and Queensland. By November of that year Blue Cap had been arrested in the Young district.

Acknowledgement

This information has been directly sourced from published materials including: The NSW Government Gazette, The National Library of Australia, The State Library of New South Wales, The NSW State Archives, The Royal Australian Historical Society Journal, Trove, The Sydney Morning Herald, The Pastoral Times, The Albury Banner and Wodonga Express, The Australian Town and Country Journal, The Wagga Wagga Advertiser and Riverine Reporter, The Wagga Wagga Express and Murrumbidgee District Advertiser, The Riverine Herald, The Coleambally XXX The Hay Standard and Advertiser, The Riverina Grazier, The Narrandera Argus and Riverina Advertiser, The Deniliquin Chronicle, The Cootamundra Herald, Engineers Australia

Some of the following images will be selected for the three panels (not sure yet which paddle steamer will be on the sign or on the pavement photo tiles –TBD)




Western Riverina Library Local Historical Photo Collection, Wharf on the Murrumbidgee River at Darlington Point, taken March 15, 1947. (J.C. 'Cress' Clarke, donor and photographer)



Western Riverina Library Local Historical Photo Collection, Darlington Point lift bridge c.1936

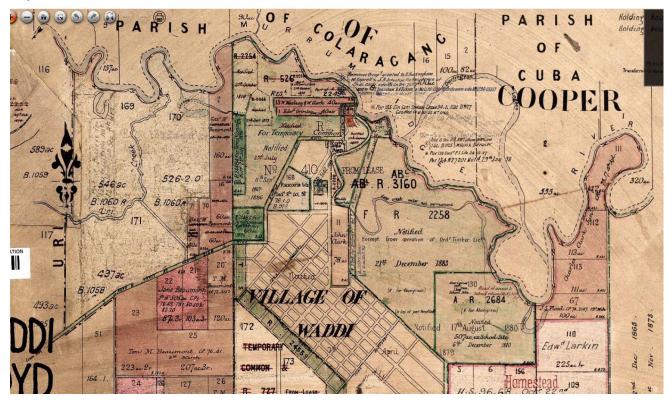




Library of South Australia "Murrumbidgee " River Steamer B 19428 1917

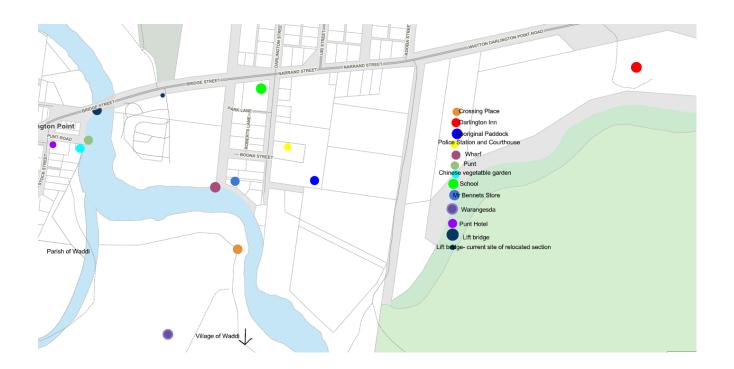


Library of South Australia P.S. Resolute steaming, towing barge with covered load on high river [PRG 1258/1/3225] c.1885




This map is to have the following included on it

Wharf; Crossing place; Punt; Warangesda; Darlington Inn; Police and Court House with the following current cadastral map overlaid if possible







Blue Cap from the Penzig Collection

WARANGESDA THE CAMP OF MERCY


Warangesda, meaning 'Camp of Mercy, was an Aboriginal mission that operated from 1879-1884. It was established by the missionary Reverend John Brown Gribble and his wife Mary, and built with the help of the Aboriginal people.

Gribble established the mission with the aim of assimilating Aboriginal people into white society by converting them to Christianity, teaching European farming practices and providing schooling. This also involved the removal of children away from the influence of their parents, now known as the "Stolen Generations".

Warangesda is a State Heritage Listed site due to its historical, cultural and social significance.

Key dates

1879-1884	Run by Reverend John Gribble with the hope of making it a self-supporting community. It was one of 10 missions to be established in NSW.
1884-1924	Warangesda was referred to as an Aboriginal 'Station' and controlled by the Aborigines Protection Association and the Aborigines Protection Board of NSW. It was no longer run as a Christian settlement, but rather an institution with strict rules. Men were expelled for breaking the rules and children were put in institutions. The mission was closed in 1924.
1924	Aboriginal people had to move to other camps and reserves. In Darlington Point, this included the former police paddock (which became known as the Darlington Point Reserve), the sawmill at Bunyip Bend and a site near Waradgery Beach. Other residents went to Griffith, Narrandera, Leeton and Cowra.
1927	Warangesda was sold through a ballet system to the King family, who still own the property today.



Source Photos Western Riverina Library Local Historical Photo Collection, Rev J.B. Gribble with 2 Aborigines c.1881. (Donor Lorna Harris)





Source Photos Warangesda Collection- Waddi Housing Corporation

Acknowledgement

The information above has been directly sourced from published materials including:NSW Government Office of Environment & Heritage, www.indigenoushistories.com, Former Warangesda Aboriginal Museum Art and Historical Exhibition.

Local Elder, Aunty Heather Edwards has dedicated her time and life to the Warangesda Mission Story. Some photos used on site have been taken from the Howard Family collection. Detailed Information on Warangesda is available at the Waddi Housing Corporation

(i) CHAMPIONS OF ABORIGINAL CIVIL RIGHTS

Murrumbidgee Council acknowledges Aboriginal and Torres Strait Islander people as the Traditional Custodians of the land and acknowledges and pays respect to their Elders, past and present.

Please be aware this signage contains names and images of people who have passed away.

William Ferguson (24 July 1882 - 4 January 1950)

William 'Bill' Ferguson founded the Aboriginal Progressive Association and led protests in collaboration with the Victorian based Australian Aborigines League at the 1938 National Day of Mourning. He became one of the most famous and important Aboriginal Rights Activists in Australian History.

William was born at Waddai, Darlington Point, and attended the Warangesda Mission school in 1895 and 1896. He observed the inequity between white people and Aboriginal people when he was a teenager working in shearing sheds across the Riverina where Indigenous people were only being paid half of what he was for the same job.

William founded the Aboriginal Progressive Association in 1937 to improve the rights and conditions of Aboriginal people. One of his main priorities was to change the Aborigines Protection Boards policy of removing Aboriginal children from their parents.

He joined the Australian Labour Party and became vice-president of the NSW branch of the Australian Aborigines League to assist in these endeavours. When, despite his civil rights work and representations, the government did not make administrative reforms to recognise Aboriginal people he resigned from the Labour Party.

His policy of civil rights for all people was inspired by the United Nations Declaration on Human Rights, but he won only 388 votes.

On 27 May 1967, seventeen years after Bill's death, his dream was realised, the highest Yes vote ever recorded in a Federal referendum (90.77%) saw the Constitution changed to shift Aboriginal people from unrecognised existence to be counted in the national census. https://aiatsis.gov.au/explore/william-bill-ferguson



A large blackboard displayed outside the hall proclaims, "Day of mourning". Leaflets warned that, "Aborigines and persons of Aboriginal blood only are invited to attend". At 5 o'clock in the afternoon resolution of indignation, protest, was moved, passed (sic).

Left to right: William Ferguson, Jack Kinchela, Isaac Ingram, Doris Williams, Esther Ingram, Arthur Williams, Phillip Ingram, Louisa Agnes Ingram OAM holding daughter Olive Ingram, Jack Patten. Unknown. Source: State Library of New South Wales [Q 59/9 Mitchell Library (Printed Books Collection), FL3157995

Margaret Tucker MBE (C) (18 March 1904 – 23 August 1996)

Fondly known as "Aunty Marg", Margaret Tucker was born at Warangesda Mission but spent much of her childhood at Cummeragunja and Moonacullah Aboriginal Missions near the Victorian- New South Wales border. At 13 she and her sister May were stolen, when the Police came to the school and took her while her mother was working on a nearby Station. She was sent to the Cootamundra Domestic Training Home where they were taught to be domestics and later placed as domestic servants in the homes of white people. Margaret did not see her family again for many years.

In 1932, Margaret was a founding member and treasurer of one of the first Aboriginal-run organisations in Australia, the Australian Aborigines League. They campaigned for citizenship rights for Aboriginal people.

She was a founding member of the Victorian based Australian Aborigines' League who, together with the Sydney based Aborigines Progressive Association, came together in 1938 to stage a National Day of Mourning to draw attention to the treatment of Aboriginal people. She was later the first woman to be appointed to the Victorian Aborigines Welfare Board and spent many years campaigning for Aboriginal rights.

She was made a Member of the Order of the British Empire (Civil) in 1968 in honour of her services to the Aboriginal Community and was inducted into the Victorian Honour Roll of Women in 2001, among the

Geraldine Briggs AO (21 January 1910 - 11 August 2005)

first to receive the honour.

Geraldine, affectionately known as Aunty Gerry, was a Yorta Yorta elder who was born at Warangesda Mission. She grew up on the Moonacullah Aboriginal Reserve near Deniliquin and later moved to the Cummeragunja Mission. She was devastated by the policies of the Aborigines Protection Board including when her sisters were stolen and taken to the Cootamundra Girls Home and when she lost her son because the Mission Manager refused to take her family for medical help.

She participated in the mass protest known as the "Cummeragunja Walk Off" in 1939 along with some 200 residents in protest of their treatment at the Mission.

She supported the Australian Aborigines League and Aboriginal Advancement League and campaigned for equal rights for Aboriginals, eventually becoming the Victorian State Secretary of the Federal Council for the Advancement of Aboriginal and Torres Strait Islanders (FCAATSI) in 1970.

She was a founding member of the United Council of Aboriginal Women and was involved in the tent embassy outside Parliament House in 1968.

In 1970, she helped establish the Victorian Aboriginal and Islander Women's Council with other significant women of the time including her sister Margaret Tucker. She was on the advisory committee of the Victorian Minister of Aboriginal Affairs and in 1991 received the Order of Australia and was placed on the inaugural Victorian Women's Honour Roll in 2012.



List of Aboriginal Families to be included on separate sign

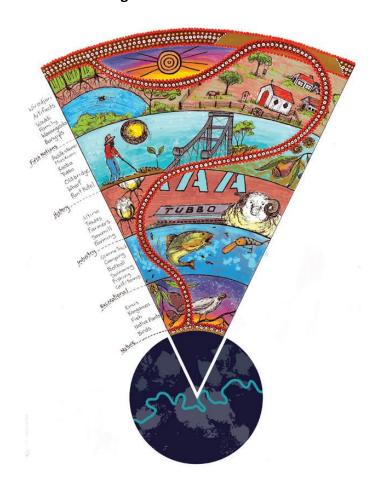
Alexander	Brown	Davis	Gowans	Kirby	Mullins	Smith
Alfred	Brwon	Day	Gracie	Kitty	Murabaalla	Smythe
Allan	Bryan	Daylight	Grant	Kubbi	Murray	Stanly
Archie	Buckley	Dixon	Gribben	Laidlaw	Murri	Stark
Atkinson	Bulk	Douglas	Hall	Leichardt (s)	Myers	Stuckey
Attwood	Burns	Drew	Hamilton	Lewis	Nanny	Sullivan
Auld	Cameron	Dryan	Harris	Little	Nebo	Susan
Aulton	Campbell	Dumas	Hart	Lucy	Ned	Swift
					Nelly and	
Bamblett	Carberry	Dutch	Hartley	Lyons	son Archie	Sydney
Bandel	Carpenter	Edgar	Healand	Macdonald	Nelson	Taylor
Barber	Carter	Edmonds	Heland	Maclean	Nicholls	Terrick
Barlow	Charcoal	Edwards	Hinton	Maggi	Old Mango	Thomas
Barnes	Charles	Egans	Howard	Mailor	Onus	Tomiton
Baxter	Christian	Ellen	Howell	Manton	Oney	Trowden
Beard	Clark	Elliot	Ingram	Martin	Owens	Turner
Beckett	Clarke	Fanny	Iron	Mason	Painter	Upright
Betsy	Clayton	Fenton	Ivanhoe	Matilda	Parbo	Walker
Billy	Clements	Ferguson	Jackson	Mattie	Parker	Walsh
Blizzard	Cocky	Finley	Jacob	McCoy	Paroo	Walters
Bloomfield	Coe	Fisher	James	McGee	Patterson	Ward
Boa	Coghill	Flick	Joachim	McLean	Perry	Watson
Bogan	Cohn	Foot	Joe	McRae	Peters	Webster
Boney	Conn	Foote	Johnny	McGuiness	Phillips	Wedge
Booth	Coomber	Ford	Johnson	Merritt	Pike	Westhall
Bow	Cooper	Foster	Johnstone	Mellon	Podham	Westin
Bowden	Corea	Free	Joyce	Mickey	Richards	Weston
Boyd	Cubby	Fryingpan	Keely	Middleton	Russell	Whyman
Bradley	Cox	General	Keete	Miller	Ryan	Widgie
Brangy	Crow	Gibson	Keilor	Monkey	Sampson	Wilberforce
Bride	Crozier	Glass	Kelly	Montague	Sargent	Williams
Briggs	Dalley	Goobra	Kennedy	Morgan	Shanks	Wood(s)
Bright	Dargan	Gordon	Kerr	Mudgee	Sims	Wright
Briney	Darling	Gowan	Khan	Muir	Skinner	

MURALS

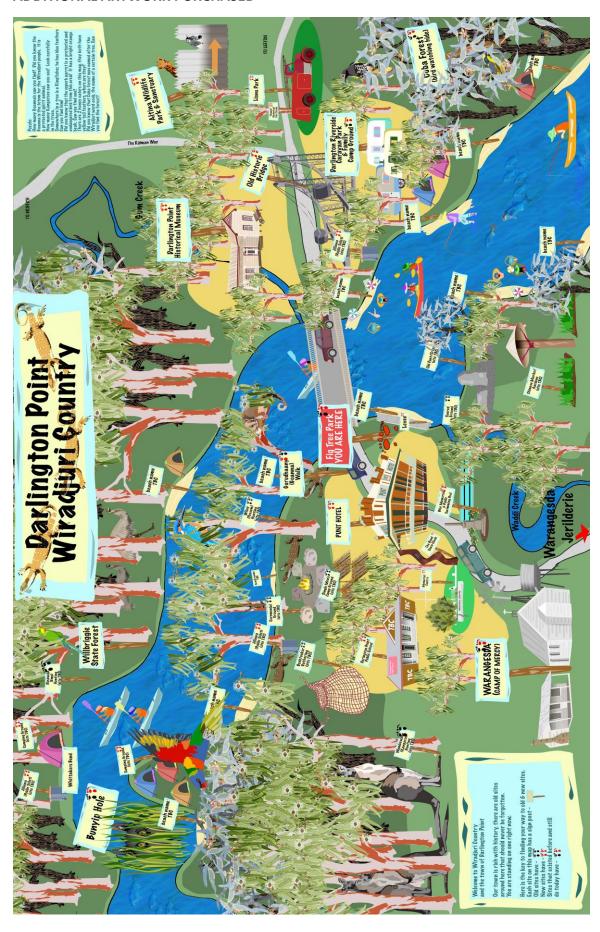
Large Mural



Smaller Painting



ADDITIONAL ARTWORK PURCHASED



PAINTINGS FOR SCREEN AND GABLES








Bev Murray

Barb Freer









Gaye Moore







Gerry Edwards







June Weymouth




Kerri Weymouth



MAKE



Kim Patten










Lorna Wigham













Sarah Weymouth



Verona Harrison

EXAMPLES OF A PHOTO TILE AND PLACED INSITU





TOILET BLOCK RENDER COLOUR

"Wallaby"



TOILET BLOCK PHOTOWRAP

The following photo images are options for wrapping on two walls of the toilet block opposite the Punt Hotel (facing Kidman way privacy wall and facing the Hotel) It is desirable that the Punt Hotel be replicated and a photo of a punt on the Murrumbidgee. However the paddle steamer depicted is also an option given its high resolution and interesting story caption. The subject is also very relevant to the history of the town development. The sign designer will be requested to confirm the most suitable option given the quality of photos available.



Source Western Riverina Local Historical Photo Collection, Hotels, taverns, etc (Darlington Point, c.1930 (P. Churton, donor)



Source State Library of South Australia, B PRG 1258/1/1409 PS Hero and barge loading bales of wool on the Murrumbidgee c 1895


Caption to include the following story superimposed over the very bottom of the photo


The 'Cruise of the Waimponbolongo "reported on Sat 18th October 1879 in the Cootamundra- Herald mentions that during a flood, a steamer sailed up to the door of the Inn at Darlington Point and moored itself to the' beer engine' of the bar which was in three feet of water, where the men enjoyed some 'potent nicotinous nectar" after which the landlord, mindful of their comfort, winched and hoisted them up onto the roof, an airy and secure retreat, to sleep it off"


The following photo of a *Punt on the Murrumbidgee* is an option to the above, to be considered by the sign designer.




IMAGES ON BINS









One bin will have some historical images in the vicinity of Figtree. This will include an article published in the Australian Town and Country Journal in 1881 about a gentlemen travelling through Darlington Point including his commentary and sketches of the Darlington Punt, Town of Waddai and the Pontoon bridge. As well an image of a punt on the Murrumbidgee River

Fine Bunselors in Rec.

a real base.

AND THE PARTY OF T



NAME OF THE PART OF PERSONS OF THE PART OF PERSONS

OWNERS AND DESIGNATION OF THE PARTY NAMED AND ADDRESS OF THE PARTY NAMED IN

446



			On hold until construction of Long Day Care Centre	has been completed					Sign	some minor works to be undertaken								*									
	Complete Complete Complete Complete 0.00 Complete	Complete		Complete Complete	Complete	Complete	Complete Complete	Complete Complete	Complete		Complete Complete	Complete Complete	Complete	Complete	Complete	Сотрете	Complete	Complete	Complete Complete	Complete	Complete	Complete	Complete Complete	Complete	Complete	Complete	Complete Complete Complete
Still to be Expended	0:00			44,098.40						5,074.40																	
Expend to date																											
Darlington Pt Budget			•																								
Expend to date									30,340.00	41,463.60	7,233,44	7,520,00 4,632.65	10,116.20	21,122,73	41,000.00	45,454.55	50,000.00	44,600,00	25,450,00	44,463.19	13,594.55	5,835.00	21,909,09	5,000.00	3,000.00	50,000.00	4,545.45 6,363.64 50,000.00
Coleambally Budget	ı								30,340.00	46,53E.00 45,26C.00	7,235.44	7,52C.00 4,632.65	10,11E.20 4,25C.00	21,122.73	41,00C.00	45,454.55	50,000.00	44,600.00	25,45C.00 28,172.73	44,462.19	13,594.55	5,835.00	21,905.09 18,840.00	5,000.00	3,000.00	50,000.00	4,545,45 6,365.64 50,000.00
Expend to date	43,358,97 45,454,55 44,708.69 18,003,51 21,500.00	39,674,00		5,859,73 49,280,00	27,272,73	1,340,00	7,946.36	4,577.27 35,374,74																			
Jerilderie Budget	43,358.97 45,454.55 44,708.69 18,003.61 21,500.00	39,674.00		44,098.40 5,859.73 49,280.00 9,868.22	27,272.73	1,340.00	7,946.36 50,000.00	4,577.27 35,374.74																			
	Purchase of gym equipment Construct shaddisabled toilet Re-roof Jenfledne Sports Club building Upgrade toilet facility Install seading, shade & access	Replace boundary fencing & interchange facility		Refurbish indoor areas Upgrada lane ropes & storage box Soff fall urbber in playgournd Purchase soinid entimment & etc	Disabled tollet within the Jerilderie Sports Club	Upgrade golf green flags & putting cups	Development of computer a musical skills Purchase of property	Z Honour Boards and glass display cabinet Play area soft fall and shade sail	Purchase gym equipment, rubber flooring etc	Build a clubhouse, range & water tank Construct new trap houses	Install solar panels Resurface floor & install storage shed	Purchase of ride on lawn mower Painting of Bucyrus Dragline	Equipment for community events Quilting workshops	Purchase of sewing machines, overlockers & tables	Purchase of portable building With disabled access Installation of playaround & outdoor	family area Ruild sandoil & resurface basketball	court	Construct new Snade Snelter Automatic watering for fairways 3 & 9	Automatic watering for fairways 1 & 6 Replace school quadrangle	Construct storage facility	Floor resurfacing	Shade salls & shed storage Jumping castle & trailer project	Level Bowling Greens, Opgrade Mairi Bar & Toilet area Outdoor Settings	Multi purpose court	Oral History Book Production Construct club house & install watering	system to track	Coleambally youth development Replacement of chairs Replacement of swithetic courts
Stronger Communities Fund	Jerilderie Community Gym Jerilderie Tennis Club Jerilderie Tennis Club Jerilderie CWA Jerilderie CWA	Jerilderie Football Club		Jarildaria Pre School Jarildarie Swimming Club Jarildarie Public School P & C Jarildaria Arte & Talant Society	Jeniderie Tennis Club	Jerilderie Tennis Club	Jerilderie Public School P & C Jerilderie Men's Shed	Jerilderie RSL Sub Branch St Joseph's Parent's and Friends Inc	Sweatbox Community Gym	Coleambally Pistol Club Coleambally Clay Target Club	Coleambally Pre School Coleambally Pre School	Coleambally Lions Club Coleambally Lions Club	Coleambally Chamber of Commerce Coleambally Chamber of Commerce	Coleambally Chamber of Commerce	Riverina Vintage Machinery Club	Coleambally Community Club	Coleambally Central School P & C	Coleambally Water Ski Club Coleambally Golf Club Inc	Coleambally Golf Club Inc St Peters Primary School	Coleambally Mens Shed Murampidees Experimental Farm	Coleambally Pre School	Coleambally Pre School Coleambally Lions Club	Coleambally Community Club Coleambally Central School P & C	St Peters Primary School Coleambally Dadinaton Point Country Education	Fund	Coleambally Motorcycle Club Inc	Coleanizary only Clab Fusion Drop in Centre St Peters Catholic Church Coleanizary Tennic Club

												Partial funding for	INCM to be sourced from this grant	undertaken Works finalised	Plan of management finalised and tender for construction to	be advertised		Works commenced	Delay in proposed project	Design finalised and procurement progressing.	Service location under way	commenced	determined
:	Complete Complete	Complete Complete	Complete Complete Complete	Complete	1/4	Complete Complete	Complete	Complete Complete	Complete	Complete Complete	Complete	0.00 Complete	784,925.90 0.00 Complete	46,345.40 0.00 Complete -90,748.39 0.00 Complete			Complete Complete					-	
Still to be Expended					49,172.80					0.00		0.00	784,925.90	46,345.40 0.00 -90,748.39 0.00		300,000.00		353,031.48	1,496,001.64		619,591.20	499,851.00	565,000.00
Expend to date	17,423,59 45,454,55 20,000,00	12,659.00	45,454.55 36,363.64 25,650.00	43,928.00	255,480.88																		
Darlington Pt Budget	17,423.59 45,454.55 20,000.00	8,547.55 12,659.00	45,454.55 36,363.64 25,650.00	43,928.00	255,480.88																		
Expend to date					705,949.69	72											54,057.39 282,318.57	246,968.52	3,998,36		130,408.80	149.00	
Coleambally Budget					711,024.09							ē					54,057.39 282,318.57	600,000.00	1,500,000.00		750,000.00	500,000.00	565,000.00
Expend to date					404,218.87	13,167,00	45,363,42	41,100.15	53,420,72	29,029.00	20,067.53	156,833.64	15,074,10 550,000.00	135,963.60 686,470.63 544,898.39 70,332.17									
Jerilderie Budget					448,317.27	13,167.00 204,535.30	45,363.42	41,100.15 76,516.71	53,420.72	29,029.00 9,552.13	20,067.53	156,833.64	800,000.00 550,000.00	182,309.00 686,470.63 454,150.00 70,332.17		300,000.00					e.		
Install air conditioning to Darlington	Point Hall Construct meeting room & improve stormwater Addition of BBQ & bench	Installation of solar panels Flag pole installation and fingerling purchase	Bowling green & club grounds irrigation Workshop for maintenance staff Machinery storage shed	Classroom board upgrade throughout the school		Solar Lighting Walkway Project Netball Courts Upgrade	Upgrade Hall and Play Equipment	Kerbing & sealing of driveway & carpark Installation of playground at Luke Park	Installation of exercise stations around Lake	Installation of additional seating in Love Park Purchase of equipment/ride on mower	Construction of footpath through Luke Park	Redevelopment	Water Filtration Plant Replacement Independent Living Units	Kitchen Upgrade Purchase of water entitlement Swimming Pool Restoration Showground Amenities Upgrade		Long Day Care Centre	Resurface existing walls Coleambally Netball Court Upgrade	Coly Sports Precinct Upgrade	Streetscape Upgrade Treatment Works Upgrade	***	Rehabilitation	Multipurpose indoor gym/sports centre	Community Hall Upgrade
	Anglican Parish of Coly/Darlington Point Darlington Point Mens Shed Darlington Point Lions Club	Darlington Point Mens Shed Apex Club of Darlington Point		Darlington Point Public School P & C	Community infrastructure Fund (Major Projects)			Balmeringa Senior Citizens Units Tidy Towns Committee	Tidy Towns Committee	Tidy Towns Committee Tidy Towns Committee	Tidy Towns Committee	Yamına Maragement Committee	Water Filtration Plant Replacement Jerilderie Independent Living Inc	Jeniderie Civio Hall Jeniderie Town Water Supply Jeniderie Swirmming Pool		Jerilderie Pre School & Long Day Care	Coleambally Coleambally Squash Club Coleambally Sports Ground Upgrade	Coleambally Sports Ground Upgrade	Brolga Place Streetscape/Masterplan Upgrade Coleambally Water Treatment			Coleambally Sports Ground Upgrade	Coleambally Community Hall

14,365,000,00 838,520,00 15,203,520,00 6,947,527.59 8,255,992.41 7,417,472.41

Balance unexpended for calc purposes

Less expenditure to date

Less announced to date Available/(Oversubscribed)

Available to date Interest to date

Stronger Communities Funding Interest Received to 31/12/20

Announced projects Unexpended

14,365,000.00 838,520.00 15,203,520.00 15,118,352.22 85,167.78

Murrumbidgee Council Quarterly Budget Review as at 31 December 2020

STATEMENT OF FINANCIAL PERFORMANCE-CONSOLIDATED

		Projected to	
	Original	30/6/21 as	Projected to
Revenues from Ordinary Activities	Estimate	at 30/9/20	30/6/21
Rates & Annual Charges	6,038,666	6,038,666	6,038,666
User Charges & Fees	2,727,683	2,727,683	2,728,035
Investment Revenues	362,207	362,207	262,207
Grants & Contributions	14,577,355	26,471,999	27,156,122
Rental Income	194,499	194,499	194,815
Other Revenues	269,662	269,662	325,946
Profit from Disposal of Assets	30,900	30,900	30,900
Total Revenues from Ordinary Activities	24,200,972	36,095,616	36,736,691
Expenses from Ordinary Activities			
Employee Costs	7,119,018	7,119,018	7,509,018
Materials & Contracts	3,064,633	4,792,215	5,132,192
Borrowing Costs	3,284	3,284	3,284
Depreciation & Amortisation	6,372,645	6,372,645	6,372,645
Other Expenses	1,891,073	1,891,073	1,995,300
Loss from Disposal of Assets	30,900	30,900	30,900
Total Expenses from Ordinary Activities	18,481,553	20,209,135	21,043,339
Surplus/(Deficit) from Ordinary Activities	5,719,419	15,886,481	15,693,352
Capital Grants & Contributions	7,233,033	18,127,677	18,220,361
Surplus/(Deficit) from Ordinary Activities before Capital Grants	(1,513,614)	(2,241,196)	(2,527,009)

Murrumbidgee Council Quarterly Budget Review as at 31 December 2020

STATEMENT OF FINANCIAL PERFORMANCE-WATER SUPPLY

		Projected to		
	Original	30/6/21 as at	Projected	
Revenues from Ordinary Activities	Estimate	30/9/20	to 30/6/21	
Rates & Annual Charges	676,019	676,019	676,019	
User Charges & Fees	595,856	595,856	595,856	
Investment Revenues	32,240	32,240	32,240	
Grants & Contributions	1,500,000	1,500,000	1,500,000	
Rental Income				
Other Revenues	4,203	4,203	4,203	
Profit from Disposal of Assets				
Total Revenues from Ordinary Activities	2,808,318	2,808,318	2,808,318	
Expenses from Ordinary Activities				
Employee Costs	185,000	185,000	185,000	
Materials & Contracts	507,894	507,894	792,894	
Borrowing Costs	0		0	
Depreciation & Amortisation	290,850	290,850	290,850	
Other Expenses	205,143	205,143	205,143	
Loss from Disposal of Assets				
Total Expenses from Ordinary Activities	1,188,887	1,188,887	1,473,887	
Surplus/(Deficit) from Ordinary Activities	1,619,431	1,619,431	1,334,431	
Capital Grants & Contributions	1,500,000	1,500,000	1,500,000	
Surplus/(Deficit) from Ordinary Activities before Capital Grants	119,431	119,431	(165,569)	

Murrumbidgee Council Quarterly Budget Review as at 31 December 2020

STATEMENT OF FINANCIAL PERFORMANCE-SEWER SERVICES

Projected to 30/6/21

Revenues from Ordinary Activities Rates & Annual Charges User Charges & Fees Investment Revenues Grants & Contributions Rental Income Other Revenues	Original Estimate 584,544 27,236 58,748 0	as at 30/9/20 584,544 27,236 58,748 1,430	Projected to 30/6/21 584,544 27,236 58,748 0 1,430
Profit from Disposal of Assets Total Revenues from Ordinary Activities	671,958	671,958	671,958
Expenses from Ordinary Activities Employee Costs Materials & Contracts Borrowing Costs Depreciation & Amortisation Other Expenses Loss from Disposal of Assets	110,000 228,589 0 283,875 99,617	110,000 228,589 283,875 99,617	110,000 228,589 0 283,875 99,617
Total Expenses from Ordinary Activities	722,081	722,081	722,081
Surplus/(Deficit) from Ordinary Activities	(50,123)	(50,123)	(50,123)
Capital Grants & Contributions Surplus/(Deficit) from Ordinary Activities before Capital Grants	(50,123)	(50,123)	(50,123)

4

Murrumbidgee Council Quarterly Budget Review as at 31 December 2020

STATEMENT OF FINANCIAL PERFORMANCE-GENERAL FUND

Ā	271,219 171,219 24,971,999 25,656,122 194,499 194,815 264,029 320,313 30,900 30,900	32,615,340 33,256,415	6,824,018 7,214,018 4,055,732 4,110,709 3,284 3,284 5,797,920 5,797,920 1,586,313 1,690,540 30,900 30,900	18,298,167 18,847,371 14,317,173 14,409,044	16,627,677 16,720,361 (2,310,504) (2,311,317)
Original Estimate 4,778,103 2,104,591	271,219 13,077,355 194,499 264,029 30,900	20,720,696	6,824,018 2,328,150 3,284 5,797,920 1,586,313 30,900	16,570,585	5,733,033
Revenues from Ordinary Activities Rates & Annual Charges User Charges & Fees	Investment Revenues Grants & Contributions Rental Income Other Revenues Profit from Disposal of Assets	Total Revenues from Ordinary Activities	Expenses from Ordinary Activities Employee Costs Materials & Contracts Borrowing Costs Depreciation & Amortisation Other Expenses Loss from Disposal of Assets	Total Expenses from Ordinary Activities Surplus/(Deficit) from Ordinary Activities	Capital Grants & Contributions Surplus/(Deficit) from Ordinary Activities before Capital Grants

FORECAST BALANCE SHEET - Consolidated

	2020/21	Proposed for 30/6/21 as at 30/09/2020	Proposed for 30/6/21 as at 31/12/2020
	2020/21	30/03/2020	31/12/2020
CURRENT ASSETS Cash & cash equivalents/Investments	14593	9400	8486
Cash/Investments - Externally Restricted	4922	5980	6435
Receivables	2087	2720	2720
Receivables - Externally Restricted	321	392	392
Inventories	3118	974	974
Inventories - Externally Restricted (Water Fund)	25	25	25
Inventories - Realisable > 12 months	0	0	0
Contract Assets	=	0	-
Other	0	0	0
Non-current assets held for sale	J	-	_
TOTAL CURRENT ASSETS	25066	19491	19032
TOTAL CONTENT ACCES			
NON-CURRENT ASSETS			
Receivables	5	0	0
Inventories	700	1101	1101
Infrastructure, Property, Plant & Equipment	275376	278541	279088
Equity accounted investments			
Investment Property			
Intangible Assets	313	2530	2530
Other			
TOTAL NON-CURRENT ASSETS	276394	282172	282719
TOTAL ASSETS	301460	301663	301751
CURRENT LIABILITIES			
Payables		1000	4000
-	1320	1302	1302
Contract Liabilities	0	253	253
Borrowings	0 41	253 0	253 0
Borrowings Provisions - Payable > 12 months	0 41 0	253 0 0	253 0 0
Borrowings Provisions - Payable > 12 months Provisions	0 41 0 2800	253 0 0 2875	253 0 0 2875
Borrowings Provisions - Payable > 12 months	0 41 0	253 0 0	253 0 0
Borrowings Provisions - Payable > 12 months Provisions TOTAL CURRENT LIABILITIES NON-CURRENT LIABILITIES	0 41 0 2800	253 0 0 2875	253 0 0 2875
Borrowings Provisions - Payable > 12 months Provisions TOTAL CURRENT LIABILITIES NON-CURRENT LIABILITIES Payables	0 41 0 2800 4161	253 0 0 2875 4430	253 0 0 2875 4430
Borrowings Provisions - Payable > 12 months Provisions TOTAL CURRENT LIABILITIES NON-CURRENT LIABILITIES Payables Borrowings	0 41 0 2800 4161	253 0 0 2875 4430	253 0 0 2875 4430
Borrowings Provisions - Payable > 12 months Provisions TOTAL CURRENT LIABILITIES NON-CURRENT LIABILITIES Payables Borrowings Provisions	0 41 0 2800 4161 0 70	253 0 0 2875 4430 0 64	253 0 0 2875 4430 0 64
Borrowings Provisions - Payable > 12 months Provisions TOTAL CURRENT LIABILITIES NON-CURRENT LIABILITIES Payables Borrowings Provisions TOTAL NON CURRENT LIABILITIES	0 41 0 2800 4161 0 70	253 0 0 2875 4430	253 0 0 2875 4430
Borrowings Provisions - Payable > 12 months Provisions TOTAL CURRENT LIABILITIES NON-CURRENT LIABILITIES Payables Borrowings Provisions	0 41 0 2800 4161 0 70	253 0 0 2875 4430 0 64 64	253 0 0 2875 4430 0 64 64
Borrowings Provisions - Payable > 12 months Provisions TOTAL CURRENT LIABILITIES NON-CURRENT LIABILITIES Payables Borrowings Provisions TOTAL NON CURRENT LIABILITIES	0 41 0 2800 4161 0 70	253 0 0 2875 4430 0 64 64	253 0 0 2875 4430 0 64 64
Borrowings Provisions - Payable > 12 months Provisions TOTAL CURRENT LIABILITIES NON-CURRENT LIABILITIES Payables Borrowings Provisions TOTAL NON CURRENT LIABILITIES TOTAL LIABILITIES NET ASSETS	0 41 0 2800 4161 0 70 70 4231	253 0 0 2875 4430 0 64 64 4494	253 0 0 2875 4430 0 64 64 4494
Borrowings Provisions - Payable > 12 months Provisions TOTAL CURRENT LIABILITIES NON-CURRENT LIABILITIES Payables Borrowings Provisions TOTAL NON CURRENT LIABILITIES TOTAL LIABILITIES NET ASSETS EQUITY	0 41 0 2800 4161 0 70 70 4231 297229	253 0 0 2875 4430 0 64 64 4494 297169	253 0 0 2875 4430 0 64 64 4494 297257
Borrowings Provisions - Payable > 12 months Provisions TOTAL CURRENT LIABILITIES NON-CURRENT LIABILITIES Payables Borrowings Provisions TOTAL NON CURRENT LIABILITIES TOTAL LIABILITIES NET ASSETS EQUITY Accumulated Surplus	0 41 0 2800 4161 0 70 70 4231 297229	253 0 0 2875 4430 0 64 64 4494 297169	253 0 0 2875 4430 0 64 64 4494 297257
Borrowings Provisions - Payable > 12 months Provisions TOTAL CURRENT LIABILITIES NON-CURRENT LIABILITIES Payables Borrowings Provisions TOTAL NON CURRENT LIABILITIES TOTAL LIABILITIES NET ASSETS EQUITY Accumulated Surplus Revaluation Reserves	0 41 0 2800 4161 0 70 70 4231 297229 292986 4243	253 0 0 2875 4430 0 64 64 4494 297169 291003 6166	253 0 0 2875 4430 0 64 64 4494 297257
Borrowings Provisions - Payable > 12 months Provisions TOTAL CURRENT LIABILITIES NON-CURRENT LIABILITIES Payables Borrowings Provisions TOTAL NON CURRENT LIABILITIES TOTAL LIABILITIES NET ASSETS EQUITY Accumulated Surplus	0 41 0 2800 4161 0 70 70 4231 297229	253 0 0 2875 4430 0 64 64 4494 297169	253 0 0 2875 4430 0 64 64 4494 297257

December 2020 QBR

FORECAST BALANCE SHEET - Water Fund

		Proposed for 30/6/21 as at	30/6/21 as at
	2020/21	30/09/2020	31/12/2020
CURRENT ASSETS Cash & cash equivalents/Investments Cash/Investments - Externally Restricted	1604	2333	2333
Receivables Receivables - Externally Restricted	223	266	266
Inventories Inventories - Externally Restricted (Water Fund) Inventories - Realisable > 12 months Contract Assets Other Non-current assets held for sale	25	25	25
TOTAL CURRENT ASSETS	1852	2624	2624
NON-CURRENT ASSETS Receivables Inventories	40000	40540	10255
Infrastructure, Property, Plant & Equipment Equity accounted investments Investment Property	12286	10540	10255
Intangible Assets Other	210	789	789
TOTAL NON-CURRENT ASSETS	12496	11329 13953	11044 13668
TOTAL ASSETS	14348	13953	13000
CURRENT LIABILITIES Payables Contract Liabilities Borrowings Provisions - Payable > 12 months Provisions			
TOTAL CURRENT LIABILITIES	0	0	0
NON-CURRENT LIABILITIES Payables Borrowings Provisions			
TOTAL NON CURRENT LIABILITIES	0	0	0
TOTAL LIABILITIES		U	
NET ASSETS	14348	13953	13668
EQUITY Accumulated Surplus	14168	12979	12694
Revaluation Reserves	180	974	974 13668
Council Equity Interest Minority Equity Interest	14348	13953	13000
TOTAL EQUITY	14348	13953	13668

FORECAST BALANCE SHEET - Sewer Fund

	2020/21	Proposed for 30/6/21 as at 30/09/2020	
CURRENT ASSETS Cash & cash equivalents/Investments	3318	3647	4102
Cash/Investments - Externally Restricted Receivables	98	126	126
Receivables - Externally Restricted Inventories Inventories - Externally Restricted (Water Fund) Inventories - Realisable > 12 months Contract Assets	25	25	25
Other Non-current assets held for sale	25	25	25
TOTAL CURRENT ASSETS	3441	3798	4253
NON-CURRENT ASSETS Receivables Inventories	40700	40540	40000
Infrastructure, Property, Plant & Equipment Equity accounted investments Investment Property Intangible Assets	10736	10548	10093
Other	69	44	44
TOTAL NON-CURRENT ASSETS	10805 14246	10592 14390	10137 14390
TOTAL ASSETS	14240	14330	14330
CURRENT LIABILITIES Payables Contract Liabilities Borrowings Provisions - Payable > 12 months Provisions			
TOTAL CURRENT LIABILITIES	0	0	0
NON-CURRENT LIABILITIES Payables Borrowings Provisions			
TOTAL NON CURRENT LIABILITIES	0	0	0
TOTAL LIABILITIES	0	0	0
NET ASSETS	14246	14390	14390
EQUITY	14040	13923	13923
Accumulated Surplus Revaluation Reserves	206	467	467
Council Equity Interest	14246	14390	14390
Minority Equity Interest TOTAL EQUITY	14246	14390	14390

FORECAST BALANCE SHEET - General Fund

		Proposed for 30/6/21 as at	Proposed for 30/6/21 as at
	2020/21	30/09/2020	31/12/2020
CURRENT ASSETS Cash & cash equivalents/Investments Cash/Investments - Externally Restricted	14593	9400	8486
Receivables Receivables Externally Postricted	2087	2720	2720
Receivables - Externally Restricted Inventories Inventories - Externally Restricted (Water Fund) Inventories - Realisable > 12 months Contract Assets Other	3118	974	974
Non-current assets held for sale		4000	10100
TOTAL CURRENT ASSETS	19798	13094	12180
NON-CURRENT ASSETS			
Receivables	5		
Inventories	700	1101	1101
Infrastructure, Property, Plant & Equipment	252354	257,453	258740
Equity accounted investments			
Investment Property Intangible Assets	103	1741	1741
Other	100	17-11	
TOTAL NON-CURRENT ASSETS	253162	260295	261582
TOTAL ASSETS	272960	273389	273762
CURRENT LIABILITIES			
Payables	1320	1302	1302
Contract Liabilities	1020	253	253
Borrowings	66	25	25
Provisions - Payable > 12 months			
Provisions	2800	2875	2875
TOTAL CURRENT LIABILITIES	4186	4455	4455
NON-CURRENT LIABILITIES Payables			
Borrowings	69	44	44
Provisions	70	64	64
TOTAL NON CURRENT LIABILITIES	139	108	108
TOTAL LIABILITIES	4325	4563	4563
NET ASSETS	268635	268826	269199
EQUITY			
Accumulated Surplus	264778	264101	264474
Revaluation Reserves	3857	4725	4725
Council Equity Interest	268635	268826	269199
Minority Equity Interest TOTAL EQUITY	268635	268826	269199

FORECAST STATEMENT OF CASH FLOWS - CONSOLIDATED

Cash Flows from Operating Activities	Original Estimate	As at 30/6/21	
Receipts Rates & Annual Charges User Charges & Fees Interest Received Grants & Contributions Rental Income Other Operating Receipts	6,038,666 2,727,683 362,207 14,577,355 194,499 269,662	6,038,666 2,728,035 262,207 16,477,580 194,815 325,946	
Eayments Employee Costs Materials & Contracts Borrowing Costs Other Operating Payments	-7,119,018 -3,064,633 -3,284 -1,891,073 12,092,064	-7,509,018 -5,132,192 -3,284 -1,995,300 11,387,455	*1
Cash Flows from Investing Activities Receipts Proceeds from sale of Property Plant & Equipment Proceeds from sale of Real Estate Payments Purchase of Property Plant & Equipment Purchase of Advances & Mortgages Net cash provided by (or used in) Investing Activities	1,035,000 100,000 -15,538,409 -455,000	1,115,924 69,076 -24,689,696 0	
Cash Flows from Financing Activities Receipts Proceeds from Borrowings & Advances Payments Repayments of borrowings & advances Net cash provided by (or used in) Financing Activities	1,980,000 -65,966 1,914,034	25,000 -65,966 -40,966	
Net Increase (Decrease) in cash held Cash Assets at beginning of reporting period Cash Assets at end of reporting period	-852,311 13,852,211 12,999,900	-12,158,207 27,079,185 14,920,978	

FORECAST STATEMENT OF CASH FLOWS - WATER FUND Cash Flows from Operating Activities Rates & Annual Charges Rates & Annual Charges User Charges & Fees Interest Received Grants & Contributions Rental Income Other Operating Receipts Payments Carrents Carrents	Original Estimate 676,019 595,856 32,240 1,500,000	As at 30/6/21 676,019 676,019 32,240 1,500,000 4,203
Employee Costs Materials & Contracts Borrowing Costs Other Operating Payments Net cash provided by (or used in) Operating Activities Cash Flows from Investing Activities Receipts	-165,000 -507,894 0 -205,143 1,910,281	-105,000 -792,894 0 -205,143 1,625,281
Proceeds from sale of Property Plant & Equipment Proceeds from sale of Real Estate <u>Payments</u> Purchase of Property Plant & Equipment Provision of Advances & Mortgages	0 -1,865,667 0 -1,865,667	0 0 -1,580,667 0 -1,580,667
Cash Flows from Financing Activities Receipts Proceeds from Borrowings & Advances Payments Repayments of borrowings & advances Net cash provided by (or used in) Financing Activities	0 0	0 00
Net Increase (Decrease) in cash held	44,614	44,614
Cash Assets at beginning of reporting period Cash Assets at end of reporting period	1,583,021 1,627,635	2,288,693

Cash Flows from Operating Activities Receipts Rates & Annual Charges User Charges & Fees Interest Received Grants & Contributions Rental Income Other Operating Receipts Payments Employee Costs Materials & Contracts Borrowing Costs	Original Estimate 584,544 27,236 58,748 0 1,430 -110,000	As at 30/6/21 584,544 27,236 58,748 0 1,430 -110,000 -228,589
Other Operating Payments Net cash provided by (or used in) Operating Activities	-99,617 233,752	-99,617 233,752
Cash Flows from Investing Activities Receipts Proceeds from sale of Property Plant & Equipmen Proceeds from sale of Real Estate Payments Purchase of Property Plant & Equipment Provision of Advances & Mortgages Net cash provided by (or used in) Investing Activities	-244,000 -455,000 -699,000	0 0 -244,000 0 -244,000
Cash Flows from Financing Activities Receipts Proceeds from Borrowings & Advances Payments Repayments of borrowings & advances Net cash provided by (or used in) Financing Activities	25,000	25,000
Net Increase (Decrease) in cash held	-440,248	14,752
Cash Assets at beginning of reporting period Cash Assets at end of reporting period	3,326,293	4,087,372

FORECAST STATEMENT OF CASH FLOWS - GENERAL FUND

Original As at 30/6/21		4,778,103 4,778,103			13,077,355 14,977,580		458,528 515,128			-2,831,237 -4,613,796			9,948,031 9,528,422			1,035,000 1,1	100,000 69,076		-13,428,742 -22,865,029	12 202 742				1,955,000 0			1,889,034 -65,966	-456,677 -12,217,573	8,942,897 20,703,120 8,486,220 8,485,547
FORECAST STATEMENT OF CASH FLOWS - GENERAL FOND	Cash Flows from Operating Activities	Rates & Annual Charges	User Charges & Fees	Interest Received	Grants & Contributions	Rental Income	Other Operating Receipts	<u>Payments</u>	Employee Costs	Materials & Contracts	Borrowing Costs	Other Operating Payments	Net cash provided by (or used in) Operating Activities	Cash Flows from Investing Activities	Receipts	Proceeds from sale of Property Plant & Equipment	Proceeds from sale of Real Estate	Payments	Purchase of Property Plant & Equipment	Provision of Advances & Mortgages	Net cash provided by (or used in) investing Activities	Cash Flows from Financing Activities	Receipts	Proceeds from Borrowings & Advances	Payments	Repayments of borrowings & advances	Net cash provided by (or used in) Financing Activities	Net Increase (Decrease) in cash held	Cash Assets at beginning of reporting period Cash Assets at end of reporting period

Murrumbidgee Council Quarterly Budget Review as at 31 December 2020 Operating Income & Expenses

	•						
	Total Vote	Consolidated to 31/12/20	Remaining	Revised Estimate	Variance	% Complete	Note
Operating Income							
Governance & Admin	13,083,327	7,014,908	6,040,019	13,054,927	-28,400	53.73%	
Public Order & Safety	270,236	300,361	8,645	309,006	38,770	97.20%	
Health	13,876	3,276	10,600	13,876	0	23.61%	
Environment	403,642	430,239	3,543	433,782	30,140	99.18%	
Community Services & Education	463,657	226,580	264,077	490,657	27,000	46.18%	
Housing & Community Amenities	300,705	222,259	130,806	353,065	52,360	62.95%	
Recreation & Culture	68,982	81,297	27,893	109,190	40,208	74.45%	
Mining, Manufacturing & Construction	70,312	20,115	50,197	70,312	0	28.61%	
Transport & Communication	3,464,011	1,377,448	2,472,524	3,849,972	385,961	35.78%	
Economic Affairs	472,879	280,258	194,973	475,231	2,352	28.97%	
Water Supply	1,308,318	774,057	534,261	1,308,318	0	59.16%	
Sewer Supply	671,958	599,601	72,357	671,958	0	89.23%	
Total Income	20,591,903	11,330,400	9,809,894	21,140,294	548,391		
Operating Expenses	0 122 004	A A83 030	A 924 587	0 408 517	285 523	47 66%	
	126,331	1,100,000	100,120,1	0,100,0	070,002	44 000/	
Public Order & Safety	811,125	357,645	453,480	671,118) ·	44.03%	
Health	45,571	24,645	20,926	45,571	0	54.08%	
Environment	960,821	566,314	394,507	960,821	0	58.94%	
Community Services & Education	538,969	268,155	297,814	565,969	27,000	47.38%	
Housing & Community Amenities	594,648	258,495	336,153	594,648	0	43.47%	
Recreation & Culture	1,851,286	999,754	871,350	1,871,104	19,818	53.43%	
Mining, Manufacturing & Construction	37,372	44,863	7,703	52,566	15,194	85.35%	
Transport & Communication	6,226,959	2,773,661	3,650,358	6,424,019	197,060	43.18%	
Economic Affairs	732,386	468,579	268,416	736,995	4,609	63.58%	
Water Supply	1,188,887	407,183	1,066,704	1,473,887	285,000	27.63%	
Sewer Supply	722,081	340,159		722,081	0	47.11%	
Total Expenditure	22,833,099	10,993,383	12,673,920	23,667,303	834,204		

Murrumbidgee Council Quarterly Budget Review as at 31 December 2020 Operating Income & Expenses

	Total Vote	Consolidated to 31/12/20	Remaining	Revised Estimate	Variance	% Complete	Note
Review of Operating Income							
Governance & Admin		9	9	(į		
Governance	0	0	0	0	0		
Administration	1,102,492	73,044	1,089,448	1,162,492	000'09	6.28%	τ-
Merger Funding	0	0	0	0	0		
General Manager	0	0	0	0	0		
General Purpose Revenue	9,163,263	5,662,301	3,400,962	9,063,263	-100,000	62.48%	7
Insurance Clearing	0	0	0	0	0		
Overhead Clearing	10,000	21,284	0	21,284	11,284	100.00%	က
Oncost Clearing	0	0	0	0	0		
Disposal of Fixed Assets	30,900	0	30,900	30,900	0	0.00%	
Engineering Admin	0	0	0	0	0		
DES Admin	0	0	0	0	0		
Depots	2,607	2,923	0	2,923	316		
Plant Clearing	2,774,065	1,255,356	1,518,709	2,774,065	0	45.25%	
	13,083,327	7,014,908	6,040,019	13,054,927	-28,400		
140300 0 = 0 E E E E E							
Public Order & Sarety	7.7	6		77	c	/00000	
Animal Control	11,203	2,558	8,64	11,203	5 (77.83%	
Emergency Services	0	0	0	0	0		
Fire Control	259,033	297,803	0	297,803	38,770	100.00%	4
	270,236	300,361	8,645	309,006	38,770		
H 600							
Health & Food Control	7,267	511	6,756	7,267	0	7.03%	
Medical Services	609'9	2,765		609'9	0	41.84%	
	13,876	3,276	10,600	13,876	0		
Taviron							
Noxious Plants	42,500	57,140	200	57,640	15,140	99.13%	2
Environment Protection	0	0	0	0	0		
Solid Waste Management	361,142	373,099	3,043	376,142	15,000	99.19%	9
Street Cleaning	0	0	0	0	0		
Drainage & Stormwater Management	0	0	0	0	0		
	403,642	430,239	3,543	433,782	30,140		

Murrumbidgee Council Quarterly Budget Review as at 31 December 2020 Operating Income & Expenses

	Total Vote	Consolidated to 31/12/20	Remaining	Revised Estimate	Variance	% Complete	Note
Community Services & Education							
Community Services	463,657	226,580	264,077	490,657	27,000	46.18%	7
Housing & Community Amenities							
Housing	161,792	105,499	56,293	161,792	0	65.21%	
Public Cemeteries	42,126	26,344	15,782	42,126	0	62.54%	
Public Conveniences	0	0	0	0	0		
Street Lighting	45,000	0	45,000	45,000	0	0.00%	
Town Plannning	51,787	90,416	13,731	104,147	52,360	86.82%	œ
	300,705	222,259	130,806	353,065	52,360		
Recreation & Culture							
Museum	0	0	0	0	0		
Parks Gardens & Lakes	0	5,000	0	2,000	2,000		6
Public Halls	9,471	64	9,407	9,471	0	% 29.0	
Public Library	40,725	73,746		75,933	35,208	97.12%	9
Swimming Pool	0	0	0	0	0		
Sporting Grounds	5,786	529	5,257	5,786	0	9.14%	
Other Cultural Services	0	0	0	0	0		
Other Sports & Recreation	13,000	1,958	11,042	13,000	0	15.06%	
	68,982	81,297	27,893	109,190	40,208		
Mining, Manufacturing & Construction							
Building Control	25,312	20,115	5,197	25,312	0	79.47%	
Quarries & Pits	45,000	0	45,000	45,000	0	0.00%	
	70,312	20,115	50,197	70,312	0		
					0		

Murrumbidgee Council Quarterly Budget Review as at 31 December 2020 Operating Income & Expenses

	Total Vote	Consolidated to 31/12/20	Remaining	Revised Estimate	Variance	% Complete	Note
Transport & Communication							
	ď	C	•	•	c		
Aerodrome	Ο ') 	O 1	י כ	o (
Bridges	0	0	0	0	0		
Footpaths	0	0	0	0	0		
State & National Highways	1,422,156	63,055	1,359,101	1,422,156	0	4.43%	
Sealed Rural Roads Local	0	0	0	0	0		
Sealed Rural Roads Regional	907,831	440,000	467,831	907,831	0	48.47%	
Unsealed Rural Roads Local	0	0	0	0	0		
Urban Roads	0	0	0	0	0		
Car Parking Areas	0	0	0	0	0		
Roads to Recovery	1,134,024	874,393	645,592	1,519,985	385,961	57.53%	7
Transport Other	0	0	0	0	0		
	3,464,011	1,377,448	2,472,524	3,849,972	385,961		
Economic Affords							
Corpus Dorks	12 000	C	12 000	12 000	c	7000	
Calavall Falks	2,000		2,000	200,4	0		
Industrial Development	O '	0 '	O (0 1)		
Real Estate Development	0	0		0	0		
Saleyards & Markets	10,879	9'9'6	-	11,231	352	82.98%	
Tourism & Area Promotion	0	2,030	-30	2,000	2,000		12
Sharefarming	0	0	0	0	0		
Private Works	450,000	268,572	181,428	450,000	0	29.68%	
Other Business Undertakings	0	0	0	0	0		
	472,879	280,258	194,973	475,231	2,352		
Water Supply							
Water Supply	1,308,318	774,057	534,261	1,308,318	0	59.16%	
Sewer Supply							
Sewer Supply	671,958	599,601	72,357	671,958	0	89.23%	

Murrumbidgee Council Quarterly Budget Review as at 31 December 2020 Operating Income & Expenses

	Total Vote	Consolidated to 31/12/20	Remaining	Revised Estimate	Variance	% Complete	Note
Review of Operating Expenditure							
Governance & Admin							
Governance	231,018	105,696	125,322	231,018	0	45.75%	
Administration	2,499,400	1,252,165	1,272,235	2,524,400	25,000	49.60%	13
Merger Funding	528,756	185,618	343,138	528,756	0	35.10%	
General Manager's Department	976,811	435,423	541,388	976,811	0	44.58%	
General Purpose Revenue	0	0	0	0	0		
Insurance Clearing	129,649	362,168	-206,929	155,239	25,590	233.30%	14
Overhead Clearing	581,671	287,772	288,832	576,604	-5,067	49.91%	15
Oncost Clearing	-8,636	-217,847	309,211	91,364	100,000		16
Disposal of Fixed Assets	30,900	0	30,900	30,900	0	0.00%	
Engineering Admin	617,368	348,099	409,269	757,368	140,000	45.96%	17
DES Admin	537,340	254,982	282,358	537,340	0	47.45%	
Depot	303,195	166,754	136,441	303,195	0	22.00%	
Plant Clearing	2,695,522	1,303,101	1,392,421	2,695,522	0	48.34%	
	9,122,994	4,483,930	4,924,587	9,408,517	285,523		
Public Order & Safety							
Animal Control	38,355	16,837	21,518	38,355	0	43.90%	
Emergency Services	22,658	11,139		22,658	0	49.16%	
Fire Control	750,112	329,669	4	750,112	0	43.95%	
	811,125	357,645	453,480	811,125	0		
Health		1			,		
Health & Food Control	1,845	0 170	1,845	1,845	0 0	0.00%	
Medical Services	43,726	24,645	19,081	43,726		56.35%	
	500	25,72	212,01				
Environment Naciona Directa	212 207	112 023	100 284	212 307	c	52 76%	
Foxionment Protection	124 624	58 473		124 624	o C	46 92%	
Solid Waste Management	332,115	242,893		332,115	0	73.14%	
Street Cleaning	71.014	19 414		71,014	0	27.34%	
Drainage & Stormwater Management	220,761	133,512		220,761	0	60.48%	
	960,821	566,314	394,507	960,821	0		
Community Services & Education							
Community Services	538,969	268,155	297,814	565,969	27,000	47.38%	6
203							

December 2020 QBR

Murrumbidgee Council Quarterly Budget Review as at 31 December 2020 Operating Income & Expenses

	Total Vote	Consolidated to 31/12/20	Remaining	Revised Estimate	Variance	% Complete	Note
Louising & Community Amonities							
Housing & Community Americas	169 650	53.344	116,306	169.650	0	31.44%	
Public Cemeteries	73.960	43,445		73,960	0	58.74%	
Public Conveniences	83,469	71.522		83,469	0	85.69%	
Street Lighting	122,997	44,480		122,997	0	36.16%	
Town Plannning	144,572			144,572	0	31.61%	
	594,648	258,495	336,153	594,648	0		
Recreation & Culture							
Museum	17,031	7,436	9,595	17,031	0	43.66%	
Parks Gardens & Lakes	468,611	330,108	143,503	473,611	2,000	%0 2.69	19
Public Halls	225,036	74,321	150,715	225,036	0	33.03%	
Public Library	267,571	185,034		270,235	2,664	68.47%	20
Swimming Pool	371,578	180,517	191,061	371,578	0	48.58%	
Sporting Grounds	409,231		231,519	409,231	0	43.43%	
Other Cultural Services	22,900			22,900	0	54.19%	
Other Sports & Recreation	69,328			81,482	12,154	39.54%	7
	1,851,286	999,754	871,350	1,871,104	19,818		
Mining, Manufacturing & Construction							
Building Control	0	0	0	0	0		
Quarries & Pits	37,372	44,863			15,194	85.35%	22
	37,372	44,863	7,703	52,566	15,194		
Transport & Communication							
Aerodrome	35,146	20,042	15,104	35,146	0	22.03%	
Bridges	101,293	40,000		•	0	39.49%	
Footpaths	80,000	33,179	46,821	80'000	0	41.47%	
State & National Highways	1,422,156	•	1,228,846	1,422,156	0	13.59%	
Sealed Rural Roads Local	1,724,634	953,171	771,463	1,724,634	0	55.27%	
Sealed Rural Roads Regional	878,240	101,134			-52,940	12.25%	23
Unsealed Rural Roads Local	1,465,093	1,186,800	528,293	1,715,093	250,000	69.20%	74
Urban Roads	435,961	208,485	22	435,961	0	47.82%	
Car Parking Areas	2,336	593	1,743	2,336	0	25.37%	
Roads to Recovery	0	0	0		0		
Transport Other	82,100	36,947	45,153	82,100	0	42.00%	
	6,226,959	2,773,661	3,650,358	6,424,019	197,060		

Murrumbidgee Council Quarterly Budget Review as at 31 December 2020 Operating Income & Expenses

	Total Vote	Consolidated to 31/12/20	Remaining	Revised Estimate	Variance	% Complete	Note
Economic Affairs							
Caravan Parks	22,772	9,512	13,260	22,772	0	41.77%	
Industrial Development	3,977	4,529	0	4,529	552	100.00%	
Real Estate Development	42,610	43,432	1,235	44,667	2,057	97.24%	22
Salevards & Markets	44,741	31,613	13,128	44,741	0	%99 .0 <i>L</i>	
Tourism & Area Promotion	210,361	56,166	156,195	212,361	2,000	26.45%	5 6
Sharefarming	1,925	258	1,667	1,925	0	13.41%	
Private Works	400,000	320,379	79,621	400,000	0	80.08	
Other Business Undertakings	000'9	2,690	3,310	000'9	0	44.83%	
	732,386	468,579	268,416	736,995	4,609		
Water Supply Water Supply	1,188,887	407,183	1,066,704	1,473,887	285,000	27.63%	27
Sewer Supply Sewer Supply	722,081	340,159	381,922	722,081	0	47.11%	

Murrumbidgee Council Quarterly Budget Review as at 31 December 2020 Capital Income & Expenses

							Ī
	Total Vote	Consolidated to 31/12/20	Remaining	Revised Estimate	Variance	% Compl Ne ete	Note
Capital Income							
Governance & Admin	8,631,821	1,287,868	8,195,907	9,483,775	851,954	13.58%	
Public Order & Safety	0	-15,684	15,684	0	0		
Health	0	0	0	0	0		
Environment Protection	25,000	0	25,000	25,000	0	%00.0	
Community Services & Education	1,300,850	0	1,300,850	1,300,850	0	%00.0	
Housing & Community Amenities	280,000	0	280,000	280,000	0	%00'0	
Recreation & Culture	3,471,300	1,327,603	2,247,658	3,575,261	103,961	37.13%	
Mining, Manufacturing & Construction	0		0	0	0		
Transport & Communication	4,529,079	886,171	3,312,191	4,198,362	-330,717	21.11%	
Economic Affairs	1,600,000		18,163	100,000	-1,500,000	81.84%	
Water Supply	1,666,667		1,666,667	1,666,667	0	0.00%	
Sewer Supply	25,000	12,500	12,500	25,000	0	20.00%	
Total Income	21,529,717	3,580,294	17,074,621	20,654,915	-874,802		
Capital Expenses							
Governance & Admin	9,406,016	1,196,320	8,961,653	10,157,973	751,957	11.78%	
Public Order & Safety	0	1,286	-1,286	0	0		
Health	1,000	0	1,000	1,000	0	%00'0	
Environmental Protection	133,000	91,924	41,077	133,000	0	69.12%	
Community Services & Education	1,300,850	38,995	1,261,855	1,300,850	0	3.00%	
Housing & Community Amenities	285,000	55,802	281,558	337,360	52,360	16.54%	
Recreation & Culture	3,482,705	2,345,918	1,242,748	3,588,666	105,961	65.37%	
Mining, Manufacturing & Construction	0	0	0	0	0		
Transport & Communication	7,599,958	1,310,667	6,387,475	7,698,142	98,184	17.03%	
Economic Affairs	1,550,000		37,500	20'000	-1,500,000	25.00%	
Water Supply	1,865,667	5,716	1,574,951	1,580,667	-285,000	0.36%	
Sewer Supply	000'669	50,253	193,747	244,000	-455,000	20.60%	
Total Expenditure	26,323,196	5,109,380	19,982,278	25,091,658	-1,231,538		
•							

Murrumbidgee Council Quarterly Budget Review as at 31 December 2020 Capital Income & Expenses

	1202012	TREATING CONTRACTOR					
	Total Vote	Consolidated to 31/12/20	Remaining	Revised Estimate	Variance	% Compl ete	Note
Review of Capital Income							
Governance & Admin							
Governance							
Administration	286,196		335,754	533,358	247,162		78
Merger Funding	7,278,066	326,631	6,814,747	7,141,378	-136,688		53
General Manager	0	0	0	0	0		
General Purpose Revenue	0	0	0	0	0		
Insurance Clearing	0	0	0	0	0		
Overhead Clearing	93,782	963	92,819	93,782	0		
Oncost Clearing	0	100	0	100,000	100,000		30
Disposal of Fixed Assets	O.	0	0	0	0		
Engineering Admin	0		0	0	0		
DES Admin	0	0	0	0	0		
Depots	188,777	21,190	167,587	188,777	0		
Plant Clearing	785,000	641,480	785,000	1,426,480	641,480		31
	8,631,821	1,287,868	8,195,907	9,483,775	851,954		
Public Order & Safety							
Animal Control	0	0	0	0	0		
Emergency Services	0		0	0	0		
Fire Control	0	-15,684	15,684	0	0		
	0		15,684	0	0		
Health							
Health & Food Control							
Medical Services	0	0	0	0	0		
	0	0	0	0	0		
Environment							>
Noxious Plants	10,000		10,000	10,000	0		
Environment Protection	0		0	0	0		
Solid Waste Management	15,000	0	15,000	15,000	0		
Street Cleaning	0		0	0	0		
Drainage & Stormwater Management			0	0	0		
	25,000	0	25,000	25,000	0		

Murrumbidgee Council Quarterly Budget Review as at 31 December 2020 Capital Income & Expenses

	Total Vote	Consolidated to 31/12/20	Remaining	Revised Estimate	Variance	% Compl Note ete
Community Services & Education						
Community Services	1,300,850	0	1,300,850	1,300,850	0	
Housing & Community Amenities						
Housing	280,000	0	280,000	280,000	0	
Public Cemeteries	0		0	0	0	
Public Conveniences	0		0	0	0	
Street Lighting	0		0	0	0	
Town Plannning	0	0	0	0	0	
	280,000	0	280,000	280,000	0	
Recreation & Culture						
Museum	6,428	6,213	215	6,428	0	
Parks Gardens & Lakes	238,366	180,906	57,460	238,366	0	
Public Halls	20,000		20,000	20,000	-30,000	32
Public Library	3,431	3,431	0	3,431	0	
Swimming Pool	731,310	343,249	477,626	820,875	89,565	33
Sporting Grounds	1,581,412	140,433	1,438,252	1,578,685	-2,727	34
Other Cultural Services	0	0	0	0	0	
Other Sports & Recreation	860,353	3 653,371	254,105	907,476	47,123	35
	3,471,300	1,327,603	2,247,658	3,575,261	103,961	
Mining, Manufacturing & Construction			a			
Building Control	0		0	0	0	
Quarries & Pits	0		0	0	0	
		0 0	0	0	0	

Murrumbidgee Council Quarterly Budget Review as at 31 December 2020 Capital Income & Expenses

	Total Vote	Consolidated to 31/12/20	Remaining	Revised Estimate	Variance	% Compl N ete	Note
Transport & Communication							E/
Aerodrome	0	0	0	0	0		
Bridges	0	0	0	0	0		
Footpaths	0		0	0	0		
State & National Highways	0		0	0	0		
Sealed Rural Roads Local	3,875,421	504,358	2,916,063	3,420,421	-455,000		36
Sealed Rural Roads Regional	183,358		120,828	167,641	-15,717		37
Unsealed Rural Roads Local	0		0	0	0		
Urban Roads	470,300	335,000	275,300	610,300	140,000		38
Car Parking Areas	0	0	0	0	0		
Roads to Recovery	0	0	0	0	0		
Transport Other	0	0	0	0	0		
	4,529,079	886,171	3,312,191	4,198,362	-330,717		
Economic Affairs							
Caravan Parks	0	0	0	0	0		
Industrial Development	0	0	0	0	0		
Real Estate Development	1,600,000	81,837	18,163	100,000	-1,500,000		39
Saleyards & Markets	0	0	0	0	0		
Tourism & Area Promotion	0		0	0	0		
Sharefarming	0	0	0	0	0		
Private Works	0		0	0	0		
Other Business Undertakings	0		0	0	0		
	1,600,000	81,837	18,163	100,000	-1,500,000		
Water Supply							
Water Supply	1,666,667	0	1,666,667	1,666,667	0		
Sewer Supply Sewer Supply	25,000	12,500	12,500	25,000	0		

Murrumbidgee Council Quarterly Budget Review as at 31 December 2020 Capital Income & Expenses

							I
	Total Vote	Consolidated to 31/12/20	Remaining	Revised Estimate	Variance	% Compl ete	Note
Review of Capital Expenditure							
Governance & Admin							
Governance	0	0	0	0	0		
Administration	242,293	382,587	106,871	489,458	247,165		4
Merger Funding	6,749,310	141,013	6,471,609	6,612,622	-136,688		41
General Manager	0	0	0	0	0		
General Purpose Revenue	0	0	0	0	0		
Insurance Clearing	0	0	0	0	0		
Overhead Clearing	0	0	0	0	0		
Oncost Clearing	8,636	0	8,636	8,636	0		
Disposal of Fixed Assets	0	0	0	0	0		
Engineering Admin	17,000	3,044	13,956	17,000	0		
DES Admin	2,000	541	1,459	2,000	0		
Depots	188,777	21,190	167,587	188,777	0		
Plant Clearing	2,198,000	647,945	2,191,535	2,839,480	641,480		42
•	9,406,016	1,196,320	8,961,653	10,157,973	751,957		
, 4-3-0 0 = - F-C - 11 - 1-0	51						
Apimal Control	0	0	0	0	0		
Emergency Services	0	0	0	0	0		
Fire Control	0	1,286	-1,286	0	0		
	0	1,286	-1,286	0	0		
Health							
Health & Food Control Medical Services	1,000	0	1.000	1.000	0		
	1,000	0	1,000	1,000	0		
Tage Control of the C							
Noxious Plants	10,000	0	10,000	10,000	0		
Environment Protection	0	57,026	-57,026	0	0		
Solid Waste Management	18,000	548	17,452	18,000	0		
Street Cleaning	0	0	0	0	0		
Drainage & Stormwater Management	0	0	0	0	0		
	28,000	57,574	-29,574	28,000	0		

Murrumbidgee Council Quarterly Budget Review as at 31 December 2020 Capital Income & Expenses

	a Statistical III	CONTRACTOR OF STREET	1000000			
	Total Vote	Consolidated to 31/12/20	Remaining	Revised Estimate	Variance	% Compl Note ete
Community Services & Education						
Community Services	1,300,850	38,995	1,261,855	1,300,850	0	
A						
Housing & Community Amenities		7 36.4	376 636	280 000	c	
Bulsnoh	200,002		000,012	200,000	2 (
Public Cemeteries	2,000	77	4,923	2,000	0	
Public Conveniences	0	0	0	0	0	
Street Lighting	0	0	0	0	0	
Town Planning	0	52,360	0	52,360	52,360	43
3	285.000	55.802	281.558	337,360	52,360	
Recreation & Culture						
Museum	6,428	6,213	215	6,428	0	
Parks Gardens & Lakes	248,771	189,527	59,244	248,771	0	
Public Halls	30,000	0	0	0	-30,000	44
Public Library	21,431	5,602	17,829	23,431	2,000	45
Swimming Pool	731,310	808,035	12,840	820,875	89,565	46
Sporting Grounds	1,581,412	475,439	1,103,246	1,578,685	-2,727	47
Other Cultural Services	0	0	0	0	0	
Other Sports & Recreation	863,353	861,102	49,374	910,476	47,123	48
	3,482,705	2,345,918	1,242,748	3,588,666	105,961	
Mining, Manutacturing & Construction						
Building Control	•		•	c	c	
Quarries & Pits			0			
	0	0	0	0	0	

Murrumbidgee Council Quarterly Budget Review as at 31 December 2020 Capital Income & Expenses

		:		 		%	Γ
	Total Vote	Consolidated to 31/12/20	Remaining	Revised Estimate	Variance	Compl N ete	Note
Transport & Communication							C
Aerodrome	0		0	0	0		
Bridges	0	0	0	0	0		
Footpaths	20,000		20,000	20,000	0		
State & National Highways							
Sealed Rural Roads Local	4,586,400	714	4,130,686	4,131,400	-455,000		49
Sealed Rural Roads Regional	679,949	368,659	348,513	717,172	37,223		50
Unsealed Rural Roads Local	649,024		309,112	649,024	0		
Urban Roads	530,561	660'06	570,462	660,561	130,000		51
Car Parking Areas	0	0	0	0	0		
Roads to Recovery	1,134,024	511,283	1,008,702	1,519,985	385,961		52
Transport Other							
	7,599,958	1,310,667	6,387,475	7,698,142	98,184		
Economic Affairs							
Caravan Parks	0	0	0	0	0		
Industrial Development	0	0	0	0	0		
Real Estate Development	1,550,000	12,500	37,500	20,000	-1,500,000		53
Saleyards & Markets	0		0	0	0		
Tourism & Area Promotion	0	0	0	0	0		
Sharefarming	0		0	0	0		
Private Works	0	0	0	0	0		
Other Business Undertakings					8		
	1,550,000	12,500	37,500	20,000	-1,500,000		
Water Supply							
Water Supply	1,865,667	5,716	1,574,951	1,580,667	-285,000		24
Sewer Supply							
Sewer Supply	000'669	50,253	193,747	244,000	455,000		22

Murrumbidgee Council Quarterly Budget Review as at 31 December 2020 Report on recommended changes to Budget

		Financial Performance	ance	Cash Flow		Item No
Additional Grant Funding A Additional Grant Funding A A A A Grant Funding A A A A Grant Funding A A A A A A A A A A A A A A A A A A A	Covid Subsidy for Apprentices Australia Day grant funding OLG Contribution to Fire & Emergency Services Levy Hazard Reduction Noxious Weeds Noxious Weeds FRRR Community Garden Grant State Library Grant Subsidy Roads to Recovery Small Business Month Grant SCCF 2 - DP Golf Club SCF Funding for Swimming Pool SCF Funding for DP Boat Ramp Fixing Country Roads - Bolton St	30,000 7,000 143,623 1,600 15,140 5,000 35,208 385,961 2,000 41,997 89,565 47,123		30,000 7,000 143,623 1,600 15,140 5,000 35,208 385,961 2,000 41,997 89,565 47,123		7 7 4 4 4 7 7 7 8 8 8 3 3 3 8 8 8 8 9 9 9 9 9 9 9 9 9 9
Increased Income	Bendigo Bank Agency Commissions Insurance subsidies & rbates Coleambally Solar Farm contribution Container Deposit Scheme Income Contributions Levies Depot Rental Saleyard fees	30,000 11,284 20,000 15,000 52,360 316 352	954,217	30,000 11,284 20,000 15,000 52,360 316 352	954,217	- m r o o
Decreased Grant Funding E	Bushfire Services maintenance grant Drought Communites Grant SCF funding variation Regional Road Repair Programme Pamp Programme	-106,453 -73,596 -136,688 -15,717 -10,000	-342,454	-106,453 -73,596 -136,688 -15,717 -10,000	-342,454	4 28 29 37 38

Murrumbidgee Council Quarterly Budget Review as at 31 December 2020 Report on recommended changes to Budget

Decreased Income Interest income reduction	Financial Performance -100.000	Cash Flow		Item No
Loan Funding Deferral - Bencubbin Loan Funding Deferral - Young St	00000	-455,000 -1,500,000		38 88 39 88
	-100,000		-2,055,000	
Advertising	-20,000	-20,000		13
Audit Fees	-25,000	-25,000		13
Insurance costs	-25,590	-25,590		14
Admin rates & charges	-1,919	-1,919		15
WAN maintenance	-5,540	-5,540		15
Internet fees	-2,940	-2,940		15
Risk management costs	-11,284	-11,284		15
Sick leave costs	-100,000	-100,000		16
Engineering staff salaries & wages	-140,000	-140,000		17
Community Grants	-20,000	-20,000		18
Australia Dav Expenses	-7,000	2,000		48
Community Gardens Expenses	-5,000	-5,000		19
WRL subsidy	-2,664	-2,664		20
Jerilderie Stadium repairs	-12,154	-12,154		24
Quarries restoration	-15,194	-15,194		22
Unsealed roads maintenance	-250,000	-250,000		24
Residential land rates	-2,057	-2,057		25
Business month grant expenses	-2,000	-2,000		26
Integrated Water Cycle Management Strategy	-285,000	-285,000		27
Industrial Land Development rates	-552	-552		
	033 807		-033 804	
	\$20°008-		-800'00 8 -	

Murrumbidgee Council Quarterly Budget Review as at 31 December 2020 Report on recommended changes to Budget

40 40 40 40 40 40 40 40 40 40 40 40 40 4	2 4 4 4 4 4 4 4 4 4 4 4 4 4 4 4 4 4 4 4
78,761 12,000 11,480 -2,000 39,565 17,123 37,223 50,000 35,961	7,446 5,000 7,554 18,270 5,540 2,940 52,940
244.44.48	
	069'66
	7,446 5,000 7,554 18,270 5,540 2,940 52,940
	; 1 ;
on System ks (carried from 19/20) purchases ment Jerilderie ation gramme um Upgrade ment Jerilderie grades Jerilderie tions ces Expenses	enses ice is nance
DP office renovations DP Sports Club Irrigatic Purchase of water trucl Increased Library Book Swimming pool replace DP Boat Ramp Regional Road Repair Bolton Street Rehabilitt Roads to Recovery Pro Darlington Point Museu Book purchases Swimming pool replace Coly Sports Precinct up Grandstand reroofing - Jerilderie Stadium addi DP Boat Ramp Bencubbin Aveune Rel Streets as Shared Spa	Admin Staff Travel Expenses Staff Uniform Subsidy Valuation Fees Photocopier maintenance Website costs Computer Consumables Regional roads maintenance
Capital Expenditure	Expenditure savings
	DP office renovations DP Sports Club Irrigation System Purchase of water tucks (carried from 19/20) Increased Library Book purchases Swimming pool replacement Jerilderie DP Boat Ramp Roads to Recovery Programme Darlington Point Museum Upgrade Book purchases Swimming pool replacement Jerilderie Darlington Point Museum Upgrade Book purchases Swimming pool replacement Jerilderie Coly Sports Rehabilitation Roads to Recovery Programme Darlington Point Museum Upgrade Book purchases Swimming pool replacement Jerilderie Coly Sports Precinct Upgrades Grandstand renoofing - Jerilderie Jerilderie Stadium additions DP Boat Ramp Bencubbin Aveune Rehabilitation Streets as Shared Spaces Expenses

Murrumbidgee Council Quarterly Budget Review as at 31 December 2020 Report on recommended changes to Budget

Capital Expenditure Savings Wa Dro SC Yar Gra Ber You You	ter Truck Sale ught Extension Works Expenses F grant expenditure elsewhere listed nma Hall upgrades indstand reroofing ncubbin Avenue (loan funded component) ns Programme withdrawal ng Street Subdivision duction of Filtration Plant Upgrade works ferral of Sewer fund loan to G/F	Financial Performance	បី	50,000 73,596 136,688 30,000 2,727 455,000 1,500,000 285,000 455,000		Item No 31 40 41 44 47 49 51 53 54
					3,008,011	
	Financial Performance Variation	1	-193,129		-814,231	
	Total Cash Flow Variance					
Funded from Reserves	Plant Replacement Reserve Infrastructure Reserve - DP Office Employee Leave Entitlement Reserve Contributions Levy Reserve funding Unexpended Grant Funds - Crown Lands Grandstand Refooring	591,480 278,761 100,000 -30,000	193,129 0			31 32 34 34
Transfers to Reserves	Contributions Levy	-52,360	937,514			43

-467,881

15,193,732

26,133,522 -10,939,790

15,661,613

0

13,454,063

Total Cash and Investments

Internally Restricted

Quarterly Budget Review as at 31 December 2020 Cash and Investments **Murrumbidgee Council**

	Original								
		30/9/20	31/12/20	31/3/20	Total Vote	Actual to Date	Remaining	Revised Estimate	Variance
ı						l			
nrestricted	3,095,349	-662,346			2,433,003	1,238,358	1,194,645	2,433,003	
xternally Restricted					c		C	c	
Unexpended Grants		277,822			277.822	1.874.245	-1.596.423	277.822	
Unexpended Grants-SCF					0	7,561,801	-7,561,801	0	
Unexpended Grants-NCIF					0	474,743	-474,743	0	
Water Supply Funds	1,627,635	705,672			2,333,307	2,300,170	33,137	2,333,307	
Sewerage Funds	3,341,045	306,079			3,647,124	4,022,266	79,858	4,102,124	455,000
Domestic Waste Management	58,804				58,804	73,804	-15,000	58,804	
Coleambally Town Development	431,703				431,703	431,703	0	431,703	
Contributions Reserve Sec 94a	98,470	312,250			410,720	493,580	-500	493,080	82,360
ncluded in liabilities					0		0	0	
Unexpended loans					0		0	0	
Other					0	251,487	-251,487	0	
	5,557,657	1,601,823	0	0	7,159,480	17,483,799	-9,786,959	7,696,840	537,360
nternally Restricted									
Employee Entitlements	1,506,279	-277,643			1,228,636	1,468,000	-339,364	1,128,636	-100,000
Infrastructure Replacement	1,300,173	1,602,329			2,902,502	3,760,189	-1,171,448	2,588,741	-313,761
Plant Replacement	1,694,605	-31,613			1,662,992	2,183,176	-1,111,664	1,071,512	-591,480
Residential Housing Replacemen	250,000				250,000		250,000	250,000	
Real Estate Development		-25,000			25,000		25,000	25,000	
Uncompleted Works FAG Advance Payment					0		0	0	
	4,801,057	1,268,073		0	6,069,130	7,411,365	-2,347,476	5,063,889	-1,005,241
otal Restricted Funds	10.358.714	2.869.896	O	0	13.228.610	24.895.164	24.895.164 -12.134.435	12.760.729	-467.881
					1		20.6		

Externally Restricted

Unrestricted

Included in liabilities

Murrumbidgee Council Quarterly Budget Review as at 31 December 2020 Cash and Investments

Restricted funds are invested in accordance with Council's investment policies.

Restricted funds have been invested as at 31 December 2020 as presented at meeting of this date.

A reconciliation of cash with the bank statement to 31 December 2020 has been made as per meeting of this date.

Cash and investments were reconciled with funds invested and cash at bank to 31 December 2020 as per item presented at meeting of this date.

Murrumbidgee Council Quarterly Budget Review as at 31 December 2020 Key Performance Indicators Statement

All current statutory financial requirements have been met.

Murrumbidgee Council Quarterly Budget Review as at 31 December 2020 Contracts and Other Expenses

Contracts entered into during the quarter and yet to be fully performed, excluding contractors that are on Council's 'Preferred Supplier List"

Contractor

Detail and purpose

\$ Value

Commenced Duration Budgeted

Ē

Murrumbidgee Council Quarterly Budget Review as at 31 December 2020 Consultancy and Legal Expenses

Consultancies	Expenditure YTD	Budgeted
Building & Environmental Services Today P/L	\$30,218	Yes
Habitat Planning	\$7,334	Yes
Xeros Piccolo Consulting Engineers	\$3,298	Yes
Peter Kennard Consulting	\$9,886	Yes
JCAD Design	\$150	Yes
PHL Surveyors	\$35,200	Yes
Steven Murray Architect	\$58,487	Yes
NSW Public Works Advisory	\$24,197	Yes
John Stuart & Associates	\$5,500	Yes
Legal Fees		
Kell Moore Lawyers	\$4,170	Yes



Ref: COUNCIL_LED_2020_Final

29 October 2020

The General Manager Murrumbidgee Council PO Box 96 Jerilderie NSW 2716 Attention: Mr John Scarce

Dear Mr Scarce,

FY21 - Bulk LED Upgrade - Revised Offer

Essential Energy's Streetlight team have been working closely with Council's nominated representative to plan an upgrade of existing streetlights to LED, with works to commence early 2021. To finalise planning we are seeking confirmation on Councils choice to either contribute capital upfront, or to have Essential Energy fund the installation with recovery through regulated tariffs.

Cost Estimate

The table below provides a final cost estimate for both funding options.

Murrumbidgee - Revised Cost Estimate	Number of Upgraded Luminaires	Cost of Upgrade	Residual Value	Total Cost Payable to EE	Estimated ESC Savings	Net CAPEX to Council	Essential Energy's Contribution	SLUOS current (eligible LEDs only)	SLUOS New LED	SLUOS Saving	Estimated energy cost savings	Annual Saving
Streetlights to be												
upgraded to LEDs by												
Council	504	\$ 374,204.70	\$ 5,652.68	\$ 285,436.49	\$ 28,498.55	\$ 256,937.94	\$ 94,420.89	\$ 36,052.62	\$ 20,592.05	\$ 15,460.57	\$ 27,304.73	\$ 42,765.30
Streetlights to be												
upgraded to LEDs by												
Essential	504	\$ 374,204.70	\$ 5,652.68	\$ 5,652.68	\$ 28,498.55	\$ (22,845.86)	\$ 374,204.70	\$ 36,052.62	\$ 53,921.32	\$ (17,868.70)	\$ 27,304.73	\$ 9,436.03

Please note that some exclusions may apply to offer pricing where additional works beyond a luminaire replacement is required – for example where modifications are required to support structures. We would ask Council to allow a 2% contingency to cover these works and any variations required or requested to the program scope.

Further, there may be some assets which need to be excluded from the upgrade program at this time whilst an engineering solution is identified. We will investigate and discuss these directly with you before works commence, with the final cost invoiced to Council reflecting only the works undertaken.

Next Steps

We ask that Council return the attached acceptance form by November 27, 2020 with Purchase Order if Council chooses to contribute.

If you have any questions in relation to this letter, please do not hesitate to contact myself on 0427 064 130.

Yours sincerely,

adelelist

Adele Finch

Streetlight and Joint Use Manager

LED Upgrade Acceptance Form

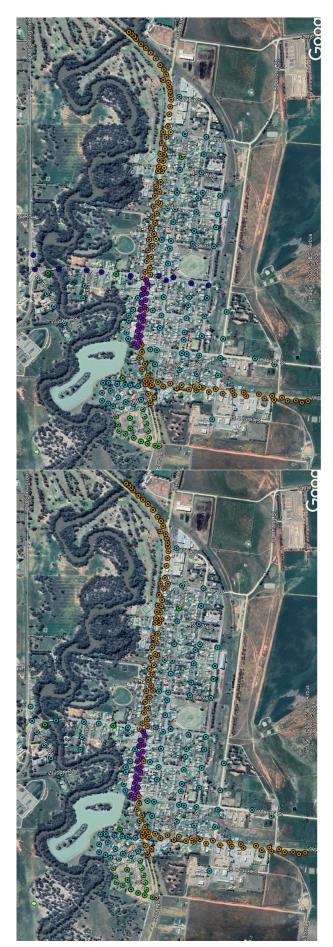
I accept Essential Energy's proposed streetlight bulk LED luminaire upgrade.

Date/Revision of offer: 29/10/2020
Proposed volume of lights: 504
Funding:
Essential Energy FundedOR
□ Council Funded \$291,145.22 ex GST (<i>includes 2% contingency</i>)
Acknowledgement and acceptance of lighting level review:
□ Yes
Date:
Name of Authorised Representative:
Position:
Signature:
Council Purchase Order Number:
Please return this form to Adele Finch, Streetlighting Group, Essential Energy.
Email: streetlighting@essentialenergy.com.au

Lighting upgrade colour key:

Row Labels	Count of Pass 1
Already LED	19
Decorative-Cat V Top Entry Parkville 155W LED. Colour TBC Federation Red	23
Metered or Private	8
P3-27/33W LED	74
P4/P5-17W LED	239
TBC - Kensington or Globe Replacement	14
TBC V3-71/80W LED	5
V1 HIGH-300W LED	1
V1 LOW-150W LED	144
V3-71/80W LED	1
V5-49/50W LED	3
(blank)	
Grand Total	526

Jerilderie Street Lighting Upgrade Details

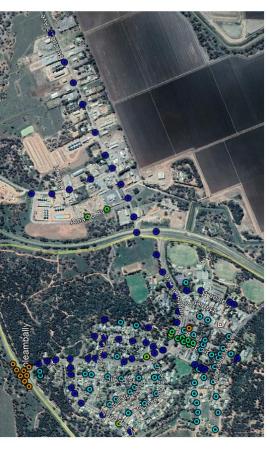


- Newell Highway, 1188534 CNR Betts st & Newell Highway, 1188535 CNR Brown St & Newell Highway, 1192253 CNR Nowranie St & Newell X4 Assets reduced from like for like due to Obtrusive Glare concern- 1186859 CNR Smith St Newell Highway, 1182634 CNR Oneill St & highway
 - Bolton St assets lifted from a like for like of P4/P5 -17W LED to 27/33W LED.

			5	1	
	late (FY20)	EE Funded* CAPEX recovery over 10 yts	\$287.6 PA	\$287.6 PA	\$287.6 PA
	Cost Estimate (FY20)	Customer Funded	\$2,395.28	\$2,395.28	\$2,395.28
	Materials (LED Replacement wattage as per PLMS LED	Replacement Matrix)	LED 80W Parkville Aero TOP	LED 100W Parkville Aero TOP	LED 155W Parkville Aero TOP
	LED Alternative Description		nstall Appropriate Spigot Adapter & LED Parkville		
	LED Alternative		-	101010101010	
	HID Description		Category V- Single & Dual Shepherds Crook		
	QI		2		
‡.					

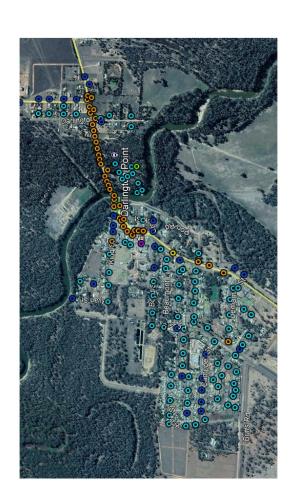
Coleambally Street Lighting Upgrade Details





Bencubbin Avenue assets lifted from a like for like of P4/P5 -17W LED to 27/33W LED

Mis uniformities along Kingfisher, Blue Bonnet & Sandpiper st lifted from a like for like of P4/P5 -17W LED to 27/33W LED





Ross. Hay & Boyd lifted from a like for like of P4/P5 -17W LED to 27/33W LED 3843888 - 38 Carrington St Lifted to 150W LED for uniformity.

MURRUMBIDGEE COUNCIL

2020/2021 COMMUNITY SERVICES BUDGET AS AT 31/01/2021

	BUDGET INCOME	BUDGET EXP	INCOME 31/01/2021	%	EXP 31/01/2021	%
HOME MODIFICATIONS						
CHSP Grant Funding	\$80,901.58		\$60,676.20	75.0%		
Client Contributions - Maintenance	\$7,956.64		\$3,357.27	42.2%		
Client Contributions - Modifications	\$45,000.00		\$38,674.06	85.9%		
Wages		\$37,735.20			\$18,813.87	49.9%
Wages Oncosts		\$15,094.08			\$7,525.55	49.9%
Contractors - Maintenance		\$11,028.94			\$8,030.00	72.8%
Contractors - Modifications		\$70,000.00			\$57,554.50	82.2%
	\$133,858.22	\$133,858.22	\$102,707.53	76.7%	\$91,923.92	68.7%
COMMUNITY TRANSPORT			4			
CHSP Grant Funding	\$51,803.30		\$38,852.48	75.0%		
Client Contributions	\$20,800.00		\$4,868.00	23.4%		
DVA Client Contributions	\$2,200.00		\$632.78	28.8%		
Transport for Health	\$15,000.00		\$6,041.88	40.3%		
Transport for NSW	\$10,000.00		\$2,213.60	22.1%		
Full Cost Recovery Transport(Packages)	\$3,634.11	424 026 72	\$2,855.00	78.6%	424 724 27	70.00/
Wages		\$31,026.72			\$21,791.97	70.2%
Wages Oncosts		\$12,410.69			\$7,697.19	62.0%
Bus Hire		\$0.00			\$0.00	0.0%
Volunteer Support - CHSP		\$30,707.60			\$21,088.53	
Provision of Service - DVA		\$2,090.00			\$825.30	39.5%
Provision of Service - Transport fHealth		\$14,250.00			\$5,492.00	38.5%
Provision of Service - Transport fNSW		\$9,500.00			\$2,004.30	
Provision of Service - Packages	Ć402 427 44	\$3,452.40	ĆEE 463.74	F2 C0/	\$2,665.10	
	\$103,437.41	\$103,437.41	\$55,463.74	53.6%	\$61,564.39	59.5%
RESPITE						
CHSP Grant Funding	\$30,300.20		\$22,725.15	75.0%		
Client Contributions	\$3,800.00		\$0.00	0.0%		
Wages - Darlington Point	. ,	\$10,901.28			\$2,712.43	24.9%
Wages Oncosts - Darlington Point		\$4,360.51			\$1,084.97	
Wages - Coleambally		\$12,578.40			\$7,445.50	
Wages Oncosts - Coleambally		\$5,031.36			\$2,555.50	50.8%
Morning Tea/Craft Supplies		\$1,228.65			\$302.26	24.6%
	\$34,100.20	\$34,100.20	\$22,725.15	66.6%	\$14,100.66	41.4%
MEALS ON WHEELS						
CHSP Grant Funding	\$24,108.35		\$20,456.48	84.9%		
Client Contributions - Respite Meals	\$3,371.33		\$0.00	0.0%		
Client Contributions - Frozen Meals	\$3,840.00		\$1,287.00	33.5%		
Wages - Darlington Point		\$4,192.80			\$2,065.59	
Wages Oncosts - Darlington Point		\$1,677.12			\$626.24	
Wages - Coleambally		\$12,578.40			\$7,381.30	
Wages Oncosts - Coleambally		\$5,031.36			\$2,447.34	
Frozen Meals - NMOW		\$3,840.00			\$2,592.60	
Respite Meals		\$4,000.00			\$0.00	0.0%
	\$31,319.68	\$31,319.68	\$21,743.48	69.4%	\$15,113.07	48.3%
TOTAL BUDGET	\$302,715.51	\$302,715.51	\$202,639.90	66.9%	\$182,702.04	60.4%



Export update – responding to global challenges


NSW Treasury

February 2020



Agenda

- · Challenges
- Opportunities
- Resources & assistance







The share of Australia's GDP coming from exports has risen from 12.5 per cent in 1990 to **22 per cent today** ...

Australian exporters have faced considerable loss of air freight, collapse in global demand and loss of major markets, including food & beverage, tourism and international education ... The crisis has accelerated already occurring shifts in the global economy and presents new opportunities for Australian businesses ...

It is clear that trade and investment is critical for Australia's economic recovery.

Source: Global Trade and Investment Megatrends report, Austrade/CSIRO 2020



Global trade and investment megatrends

1. A changing economic landscape

The global economic landscape has changed including an increasingly complex geopolitical landscape

2. Investing in supply chain resilience

Global trade freeze saw many companies and countries worldwide unable to source the critical goods and services they needed

3. Localisation and staying closer to home

COVID-19 shock has been associated with a substantial slow-down in global and domestic travel due to border restrictions and safety concerns

4. Digital transformation

A vast amount of economic activity has shifted from the physical to the virtual world ... and it may not all go back

5. Stepping into the new normal

COVID-19 shock follows Australia's worst drought and bushfire season as we look towards a global future with elevated infectious disease, climate change risks, and geopolitical shifts.

Source: Global Trade and Investment Megatrends report, Austrade/CSIRO 2020



Strategic actions

*Expanding food, agricultural and agri-tech exports

Decreased freight capacity has created supply chain problems which presents an opportunity for the Australian agritech sector to help solve these issues and sell the solutions globally.

❖ Boosting digital exports

Telework, telehealth, online retail/e-commerce, online education and online entertainment are booming and present opportunities for Australian businesses.

Developing an export-earning disaster-resilience technology industry

Global demand for trusted technologies for the management of wildfires, droughts, heatwaves, floods, pandemics, cybercrime is set to grow.

❖Developing a refreshed and expanded R&D investment attraction program

Involve collaboration across universities, research organisations, industry, and government for a new, refreshed, and targeted R&D foreign direct investment program

Source: Global Trade and Investment Megatrends report, Austrade/CSIRO 2020





Resources and assistance

* Market diversification

Federal Government:

- International Freight Assistance Mechanism (IFAM)
- Agri-Business Expansion Initiative
- Simplifying the Export Market Development Grant (EMDG) scheme

NSW Government:

- Global NSW and expansion of the international trade and investment network
- \$13M Export Assistance Package includes:
- \$10M Export Assistance Grant
- Going Global Program



* Free Trade Agreements (FTA's) https://www.dfat.gov.au/trade/agreements/trade-agreements

- In force (15 inc. USA, China, Japan, Korea, Indonesia, Singapore, Malaysia, Chile, Peru)
- Concluded but not yet in force (Regional Comprehensive Economic Partnership RCEP)
- Under negotiation (7 inc. UK, EU, India, Gulf Cooperation Council GCC)
- FTA Portal
- Free Trade Advantage



Resources and assistance

❖ Digital tools & resources

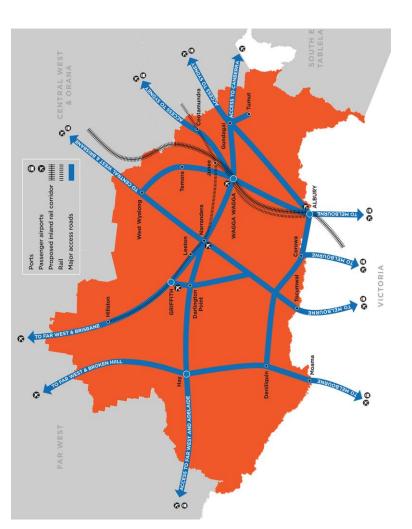
- Austrade's <u>e-commerce guide</u>
- Export Market Profiles (BETA)
- Find Export Markets (BETA)
- Global Business Support Finder (for services & digital products)
- all 3 hosted on export.business.gov.au

*Regional investment & growth

- · Increased water availability, allocations & agri-food production
- Inland Rail
- Riverina Intermodal Freight & Logistics (RIFL) Hub and

Special Activation Hub, Wagga Wagga

- Ettamogah Rail Hub & NEXUS, Albury
- Western Riverina Intermodal Freight Terminal (WRIFT)/Western Riverina Connect
- Programs & funding Federal Government and Regional NSW





Level 4, 76 Morgan Street, Wagga Wagga NSW 2650 Senior Export Adviser, Trade | NSW Treasury Trade Adviser, TradeStart | Austrade m: +61 428 103 326 Wayne Murphy

e: wayne.murphy@treasury.nsw.gov.au





NSW GLOBAL NSW SOVERHMENT A STATE OF THE PARTY OF THE PAR



Business Events Grants

Expression of Interest (EOI) for the Schedule of Approved Business Events

Want your event on the Schedule of Approved Business Events?

Does your business event...



Have a minimum of 100 in-person participants (for metro locations)



Align with one or more Australian Government priority sectors



Demonstrate a significant economic impact for the host region



Have registrations open for delegates and exhibitors



Have a Business to Business component



Have a multi-day program and has been held previously

Timeline

16 Nov 2020 EOIs open 30 Nov 2020 Submit EOI to be considered for program open date 24 Dec 2020 Schedule of Approved Business Events published 4 Jan 2021
Applications
open for the
Business
Events Grants
program

26 Feb 2021 Cut off date for events to be open for registrations

Things to know

- The Business Events Grant program will provide Australian businesses funding between \$10,000 and \$250,000. The program opened on 4 January 2021.
- If an event is listed on the Schedule of Approved Business Events, businesses will be able to apply for funding to cover up to 50% of eligible costs of attending the event under the Business Events Grants program. Businesses will need to contribute the remaining 50% of funding, equal to the grant amount awarded.
- Event owners must submit an EOI to be considered for the Schedule of Approved Business Events. The event must be held in 2021 and meet the eligibility criteria on the following page.
- EOIs are open through to 26 February 2021 but may be closed earlier to manage demand on the program or if all program funds are committed.
- Event owners listed on the Schedule of Approved Business Events may be eligible for funding under the program if they meet the eligibility criteria listed in the grant guidelines. Grant guidelines are available at <u>business.gov.au</u>.



Business Events Grants

Expression of Interest (EOI) for the Schedule of Approved Business Events

Eligibility Criteria

- The business event's topic or subject matter aligns with one or more of the Australian government priority sectors.
 These include but are not limited to mining, food and agribusiness, oil and gas, medical products, clean energy, plastics and waste recycling, defence, space, enabling digital technologies, tourism, design, fashion and media.
- The business event has a business to business component that brings together delegates and exhibitors for a product and service exchange. Applicants must provide an estimate on the proportionality of the business to business component and expected number of business delegates/exhibitors.
- The business event must be a multi-day event held in 2021 and deliver a significant economic impact for the host region through overnight stays and supporting interstate travel. Virtual events are not eligible.
- For business events in metro locations there must be a minimum of 100 participants, with no minimum number for regional locations.*
- *Regional locations are any destination outside of Sydney, Melbourne, Brisbane, Perth, Adelaide, Darwin, Hobart and Canberra. The location of events is open across all regions of Australia.

Austrade reserves the right to make changes to the eligibility criteria, remove events from the schedule, apply grant limits to events on the schedule or close the EOI process at any time to manage demand on the program. Only events that meet all the eligibility criteria will be considered for the Schedule of Approved Business Events.

- The business event has been held previously and the event owner has previous experience in the business events sector running similar events with evidence of delegates and exhibitors origin breakdown.
- As a demand driven program, the business event must be open for registrations for delegates/exhibitors to book, or will be open for registrations within a month of being listed on the Schedule of Approved Business Events (with a cut-off date of 26 February 2021 for final registration). Priority will be given to events that are open for registration at the time of submitting an EOI.
- The business event must meet all relevant regulatory requirements, including having COVID-safe protocols in place.
- The business event will support the overall objectives of the Business Events grant program including:
 - > Enhance industry match making opportunities and deliver Australian product and service value add.
 - > Promote Australian business capability, including to a domestic audience.
 - > Strengthen supply chain resilience for the Australian economy.

Attachments

Applicants must submit to Austrade:

- exhibit registration costs (including early bird costs)
- delegate registration costs
- information on sponsorship packages and price (noting that a grant limit of \$10,000 applies for sponsorship)
- proof of venue confirmation/booking.

This will be the 'Price Schedule' for the event. An explanation should be provided on how the Price Schedule was determined and how it compares to the previous year's event. If the exhibit and registration charges are more than 10 per cent from the previous year, a detailed explanation must be provided.

If your event is successful, the Price Schedule will be published on Austrade's website.

Assessment process

Austrade's Program Delegate (a senior officer in Austrade) has the final decision on whether or not to approve an event to be included on the Schedule of Approved Business Events.

When making their decision the Program Delegate may consider other factors, such as (but not limited to) demand on the program, costs of delegates attending, event location, timing of the event and/or other circumstances.

Applications will be assessed by Austrade in consultation with an industry advisory panel.

Information in the application may be shared with other Commonwealth and state/territory government departments, local government authorities and business events industry associations to assist the Program Delegate in making a final decision.